30" Electric Slide-in Range

800 Series - Stainless Steel HEI8054U





HEI8054U Stainless Steel

The newly designed full-depth electric slidein range fits into any freestanding range cutout, and offers a flush built-in look.

Features & Benefits

The Bosch slide-in range fits in any freestanding range cutout.

Cook with a 6" or a 9" element.

At 4.6 cu. ft., a large oven capacity accommodates most pots and pans.

Genuine European convection for even baking results on multiple levels.

The warming drawer keeps everything you cook warm and ready to serve.

Cooking modes Roast, Warm, Proof Dough, Convection Bake, Convection Broil, Convection Roast, Multi-Rack Genuine European Convection, Convection, Pizza, Fast Preheat, Sabbath Cleaning type Self clean Knob material Interior light Ititchen timer Oven Performance Bake / broil element watts (W) Convection element watts (W) Element Performance Total cooktop elements element watts (W) Power of front left element watts (W) Power of center element watts (W) Power of front right element watts (W) Power of front left feating element Dimension of front left feating element Dimension of back left feating element Dimension of center feater feating element Dimension of back right feating element Dimension of center feater feating element Dimension of back right feating element Dimension of center feater feating element Dimension of back right feating element	General Pro	General Properties			
Knob material Interior light Interio		Roast, Warm, Proof Dough, Convection Bake, Convection Broil, Convection Roast, Multi-Rack Genuine European Convection, Convection Conversion, Pizza, Fast Preheat,			
Interior light Kitchen timer Pres Drawer type Warming drawer Oven Performance Bake / broil element watts (W) Convection element watts (W) Element Performance Total cooktop elements Power of front left element watts (W) Power of back left element watts (W) Power of center element watts (W) Power of back right element watts (W) Power of front right element watts (W) Power of front left heating element Dimension of center heating element Dimension of back right Dimension of back right Dimension of back right Dimension of back right Olimension of back right Dimension of back right Dimension of back right Olimension of back right Dimension of back right Dimension of back right Dimension of back right Olimension of back right Dimension of back right Olimension of back right	Cleaning type		Self clean		
Nitchen timer Drawer type Warming drawer Oven Performance Bake / broil element watts (W) Convection element watts (W) Element Performance Total cooktop elements 5 Power of front left element watts (W) Power of back left element watts (W) Power of center element watts (W) Power of back right element watts (W) Power of front right element watts (W) Power of front right element watts (W) Element Size Dimension of front left heating element Dimension of center heating element Dimension of back right element Dimension of back right element Dimension of back left heating element Dimension of back right element Dimension of back right 6"	Knob material		Metal		
Drawer type Oven Performance Bake / broil element watts (W) Convection element watts (W) Element Performance Total cooktop elements 5 Power of front left element watts (W) Power of back left element watts (W) Power of center element watts (W) Power of back right element watts (W) Power of front right element watts (W) Power of front right element watts (W) Element Size Dimension of front left heating element Dimension of center heating element Dimension of back right element Dimension of center heating element Dimension of back right 6"	Interior light		1		
Oven Performance Bake / broil element watts (W) Convection element 2,000 W Element Performance Total cooktop elements 5 Power of front left element watts (W) Power of back left element watts (W) Power of center element watts (W) Power of back right element watts (W) Power of front right element watts (W) Power of front right element watts (W) Element Size Dimension of front left heating element Dimension of center heating element Dimension of back right 6" Dimension of back right 6"	Kitchen timer		Yes		
Bake / broil element watts (W) Convection element 2,000 W Element Performance Total cooktop elements 5 Power of front left element watts (W) Power of back left element watts (W) Power of center element watts (W) Power of back right element watts (W) Power of front right element watts (W) Power of front right element watts (W) Element Size Dimension of front left heating element Dimension of center heating element Dimension of back right 6" Dimension of back right 6"	Drawer type		Warming drawer		
watts (W) Convection element watts (W) Element Performance Total cooktop elements 5 Power of front left element watts (W) Power of back left element watts (W) Power of center element watts (W) Power of back right element watts (W) Power of front right element watts (W) Power of front right element watts (W) Element Size Dimension of front left heating element Dimension of center heating element Dimension of back right 6" Dimension of back right 6"	Oven Performance				
Element Performance Total cooktop elements 5 Power of front left element watts (W) Power of back left element watts (W) Power of center element watts (W) Power of back right element watts (W) Power of front right element watts (W) Power of front right element watts (W) Element Size Dimension of front left heating element Dimension of center heating element Dimension of back right 6" Dimension of back right 6"			2,400 / 3,800 W		
Total cooktop elements 5 Power of front left element watts (W) Power of back left element watts (W) Power of center element watts (W) Power of back right element watts (W) Power of front right element watts (W) Power of front right element watts (W) Element Size Dimension of front left heating element Dimension of center heating element Dimension of back left heating element Dimension of center heating element Dimension of back right 6"			2,000 W		
Power of front left element watts (W) Power of back left element watts (W) Power of center element watts (W) Power of back right element watts (W) Power of front right element watts (W) Power of front right element watts (W) Element Size Dimension of front left heating element Dimension of center heating element Dimension of back left heating element Dimension of back right Dimension of back right Dimension of back right 6"	Element Performance				
element watts (W) Power of back left element watts (W) Power of center element watts (W) Power of back right element watts (W) Power of front right element watts (W) Element Size Dimension of front left heating element Dimension of center heating element Dimension of back left heating element Dimension of center heating element Dimension of back right Dimension of back right 6"	Total cooktop elements		5		
element watts (W) Power of center element watts (W) Power of back right element watts (W) Power of front right element watts (W) Element Size Dimension of front left heating element Dimension of back left heating element Dimension of center heating element Dimension of back right Dimension of back right 6"			1,400 / 3,000 W		
watts (W) Power of back right element watts (W) Power of front right element watts (W) Element Size Dimension of front left heating element Dimension of back left heating element Dimension of center heating element Dimension of back right Dimension of back right Dimension of back right Dimension of back right			1,200 W		
element watts (W) Power of front right element watts (W) Element Size Dimension of front left heating element Dimension of back left heating element Dimension of center heating element Dimension of back right Dimension of back right			100 W		
element watts (W) Element Size Dimension of front left heating element Dimension of back left heating element Dimension of center heating element Dimension of back right Dimension of back right			1,200 W		
Dimension of front left heating element Dimension of back left heating element Dimension of center heating element Dimension of back right 6" / 9" 6"			1,100 / 3,200 W		
heating element Dimension of back left heating element Dimension of center heating element Dimension of back right 6"	Element Size				
heating element Dimension of center heating element Dimension of back right 6"			6" / 9"		
heating element Dimension of back right 6"			6"		
			6"		
			6"		

Element Size (continued)		
Dimension of front right heating element	9.5"	
Technical Details		
Watts (W)	11,300 / 14,800 W	
Circuit breaker (A)	40 A	
Volts (V); Frequency (Hz)	208 / 240 V; 60 Hz	
Plug type	N/A	
Energy source	Electric	
Dimensions & Weight		
Overall appliance dimensions (HxWxD)(in.)	35 1/2"-37" x 31 1/2" x 28 7/8"	
Required cutout size (HxWxD)(in.)	35 1/2"-37" x 30" x 25"	
Adjustable range height (in.)	1 1/2"	
Oven cavity size (cu. ft.)	4.6	
Overall oven interior dimensions (HxWxD)(in.)	17 13/16" x 24 1/8" x 18"	
Usable oven interior dimensions (HxWxD)(in.)	12 5/16" x 23 1/4" x 15 1/4"	
Net weight (lbs)	248 lbs	
Accessories-Included		
Use and care manual inst	tallation guide	

Use and care manual, installation guide, 3 standard racks

Accessories-Optional







Accessories: To purchase Bosch accessories, cleaners & parts please visit www.bosch-home.com/us/store or call 1-800-944-2904 (Mon to Fri 5 am to 6 pm PST, Sat 6 am to 3 pm PST).

Notes: All height, width and depth dimensions are shown in inches. BSH reserves the absolute and unrestricted right to change product materials and specifications, at any time, without notice. Consult the product's installation instructions for final dimensional data and other details prior to making cutout.

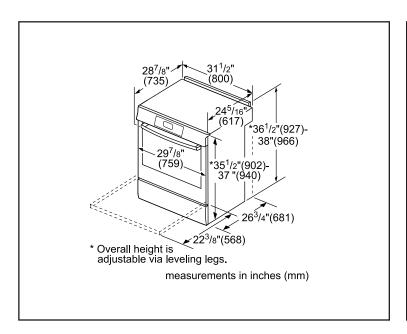
Warranties: Please see Use & Care manual or Bosch website for statement of limited warranty.

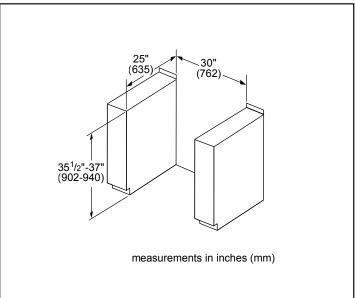
30" Electric Slide-in Range

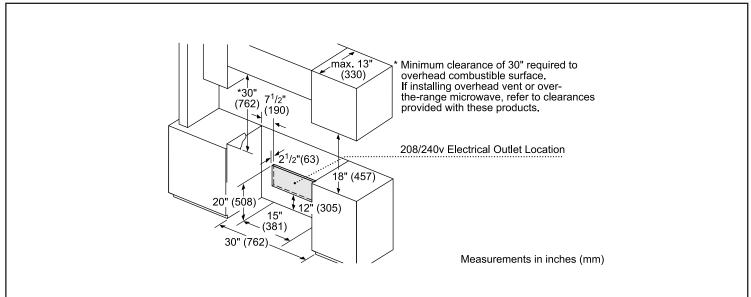
800 Series - Stainless Steel HEI8054U



Installation Details







Accessories: To purchase Bosch accessories, cleaners & parts please visit www.bosch-home.com/us/store or call 1-800-944-2904 (Mon to Fri 5 am to 6 pm PST). Sat 6 am to 3 pm PST). Notes: All height, width and depth dimensions are shown in inches. BSH reserves the absolute and unrestricted right to change product materials and specifications, at any time, without notice. Consult the product's installation instructions for final dimensional data and other details prior to making cutout.

Warranties: Please see Use & Care manual or Bosch website for statement of limited warranty.