


Series 6, Built-under dishwasher, 60 cm, Brushed steel anti-fingerprint SMU6HCS01A











SGZ0BI01 decorative strips stainless steel 81,5cm
SGZ1010 inlet and outlet hose extention
SMZ2014 Rack insert for stemware dishwasher
SMZ5150AU Kick panel stainless steel

SMZ5300 GlassSecure Tray

Dishwasher with an Extra Clean Zone for difficult to clean dishes, and WiFi connectivity.

- VarioDrawer: Provides a convenient third loading level for cutlery and utensils.
- Extra Clean Zone: extra cleaning for items in your top basket.
- **HygienePlus option**: Extended increased temperature cycle for hygienic cleaning.
- **Home Connect**: home appliances with smart connectivity for an easier everyday life
- ExtraDry: selectable option for additional drying.

Maximum number of place settings (EU 2017/1369):
mm
Depth with open door 90 degree: 1150 mm
Adjustable feet: Yes - all from front
Maximum adjustability feet:
Adjustable plinth: Both horizontal and vertical
Net weight:
Gross weight:
Connection rating:
Fuse protection:
Voltage:
Frequency:
Length electrical supply cord:
Plug type: AU plug
Length inlet hose:
Length outlet hose:
EAN code:
Installation type: Built-under
mstattation type Duitt-under





Series 6, Built-under dishwasher, 60 cm, Brushed steel anti-fingerprint SMU6HCS01A

Dishwasher with an Extra Clean Zone for difficult to clean dishes, and WiFi connectivity.

Capacity

- 15 place setting capacity

Consumption rates

- 4 StarEnergy rating
- 5.5 Star Water rating (WELS) Water rating
- Water consumption: 11 litres per wash with Cold water connection using the Eco Wash in accordance with AS/NZS 6400. AU WELS Registration Number: D02572. Energy consumption: 245 kWh per year, with Cold water connection using the Eco Wash program seven times per week. When tested in accordance with AS/NZS 2007.2. Actual energy use and running costs will depend on how you use the appliance.

Design

- Anti Fingerprint Stainless Steel
- Stainless steel interior tub with 10 year rust through warranty
- SoftTouch buttons: Electronic soft-touch activated buttons
- Time remaining display
- Wash program status on display panel
- Toe kick panel included

Wash Programs and Options

- 8Wash Programs:
- -- Eco Wash : Energy efficient wash & dry. Mixed loads & soil levels
- -Auto Wash: automatic wash & dry for Mixed loads & soil levels
- -Auto Gentle : Automatic wash and dry program for delicate and lightly soiled dishes
- -Pots & Pans: for heavily soiled dishes
- -- Quick 1h: quick wash & dry for mixed loads & soil levels
- -Express wash: Wash only for lightly soiled dishes
- -- ExtraQuiet: extended quiet wash & dry program for mixed loads & soil levels
- -Favourite: set or download your favourite combination (Pre-Rinse is set as default)
- 5 special options:
- -Remote Start: Connect to WiFi via HomeConnect
- -- Extra Dry: Provides an even better drying result by extending the drying time.
- - HygienePlus: Hotter final rinse, for increased hygiene that helps to remove bacteria
- - SpeedPerfect: Reduces the wash time, and can be activated at any moment (even after the wash program has started) via the SpeedPerfect button or via WiFi using the Home Connect app
- - Machine Care: Maintains your dishwasher's optimum performance and hygiene.
- Machine Care: Maintains your dishwasher's optimum performance and hygiene.

Performance

- Extra Clean Zone: Provides an even better cleaning result for items placed directly over the three rotating nozzles in the top basket

- DosageAssist: Maximises the effectiveness of detergent tablets. The tablet is dropped into a specially engineered tray and is completely dissolved. For superior cleaning performance and a quieter wash
- EcoSilence Drive quiet and energy-efficient brushless motors (BLDC): Main Pump & Drain Pump. Variable water & spray pressure to achieve optimum cleaning results. Fast and extra quiet draining of water, no gargling sounds
- Aqua Sensor technology: Regulates the water usage depending on the type and degree of soiling.
- Heat exchanger, to assist with drying dishes.
- AutoBrilliance: Automatic detergent and rinse aid sensor
- 3 stage filter system, including an innovative micro filter with a corrugated design that convenientely helps to reduce the need to wash the filter and also helps to prevent blockages.
- 5 spray levels for maximum water contact and optimum wash results
- Quiet operation: 44 dB(A)
- Extra Quiet program noise level: 42 dB(A)
- Home Connect WiFi connectivity

Flexibility

- VarioDrawer
- Max Flex basket system with red coloured touchpoints, easy to identify flexing & moving parts
- Rackmatic: the top basket can be adjusted to at various height levels to maximise convenience, and even utilised on an angle which helps prevent water pooling on the top of cups
- Anti-slip protection strips in top basket
- Smooth gliding basket wheels with ball bearings in the top basket
- Smooth gliding low friction wheels in the bottom basket
- 2 foldable plate racks in top basket
- 6 foldable plate racks in bottom basket
- 2 foldable cup shelves with soft silicone edges in top basket
- 2 foldable cup shelves in bottom basket
- Time delay start: Delay program start time by 1-24 hours to suit your schedule
- Moveable cutlery basket in bottom basket
- Rack Stopper to prevent derailing of bottom basket
- Large item spray head: For washing extra large items such as baking trays and rangehood filters
- incl. Steam Protection for worktop

Safetv

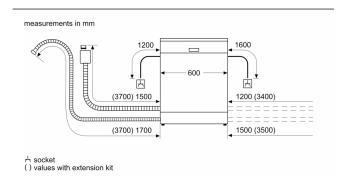
- AquaStop Plus: Water supply device with lifetime anti-flood protection
- Child door lock

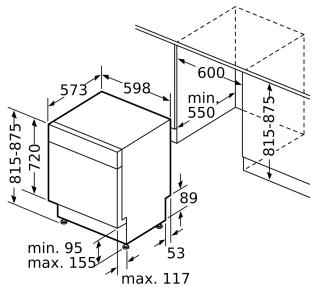
Appliance dimensions and weight

- Appliance dimensions (HxWxD): 81.5-87.5 cm x 59.8 cm x 57.3 cm
- Packaging dimensions (HxWxD): 88 cm x 66 cm x 67 cm
- Gross Weight: 39.5 kg



Series 6, Built-under dishwasher, 60 cm, Brushed steel anti-fingerprint SMU6HCS01A





measurements in m