

Serie | 6, Wall-mounted cooker hood, 90 cm, Stainless steel DWW098E50A





The wall-mounted chimney hood: mount it on the wall, giving you complete freedom in your kitchen planning.

- Extraction rate: at 860 m3/h, it quickly ensures optimal kitchen air quality.
- Especially quiet: high performance at just 41 dB.
- Intensive speed setting with reset: automatically resets the hood to normal speed setting after 6 min..

Technical Data

Typology:	Chimney
Approval certificates : Australi	ia Standards, CE, VDE
Length electrical supply cord (cm) :	130
Height of the chimney (mm) :	582-864/582-974
Height of product, without chimney (mm) :	90
Minimum distance above an electric hob :	550
Minimum distance above a gas hob :	650
Net weight (kg) :	18.618
Type of control :	Electronic
Number of speed settings :	3-stage + 2 intensive
Maximum output air extraction (m3/h) :	460
Boost position output recirculating (m3/h)	: 460.0
Boost position air extraction (m³/h) :	860
Number of lights :	3
Noise level (dB) :	55
Diameter of air outlet (mm) :	150 / 120
Grease filter material :	Washable aluminium
EAN code :	4242002813486
Connection Rating (W) :	169
Current (A) :	10
Voltage (V) :	220-240
Frequency (Hz) :	50; 60
Plug type :	AU plug
Installation typology :	Wall-mounted





Serie | 6, Wall-mounted cooker hood, 90 cm, Stainless steel DWW098E50A

The wall-mounted chimney hood: mount it on the wall, giving you complete freedom in your kitchen planning.

Design:

- Stainless steel
- Canopy Rangehood
- Slimline design
- Wall mounted hood
- Ducted and recirculated air operation

Comfort:

- Electronic controls via Push button controls with digital display
- Automatic 10 minute run-on function
- Electronic saturation display for metal grease and active carbon filter
- Wall fixing system
- Intensive setting with automatic switch back to previous setting
- Saturation indicator for metal & carbon filters
- Special chimney solutions possible
- Dual filter system with outer aluminium frame and inner metal grease filter
- Supplied with 3 dishwasher safe metal grease filters Metal grease filter
- Additional noise insulation

Operating and power:

- 169 W total connected load
- 46 dB at 300 m3/h (150 mm ducted)
- Light Intensity: 897 lux

Dimensions (HxWxD):

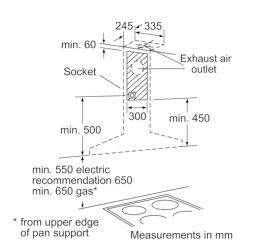
- Appliance (ducted air): 672-954 x 900 x 500 mm

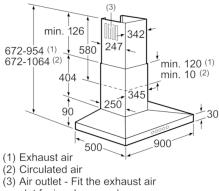
Technical Information:

- 220 240 V/60 Hz
- Extraction rate exhaust air according to EN 61591: max. normal use 460 m³/h, intensive 860 m³/h



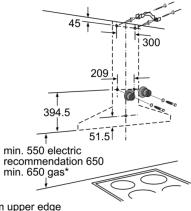
Serie | 6, Wall-mounted cooker hood, 90 cm, **Stainless steel** DWW098E50A





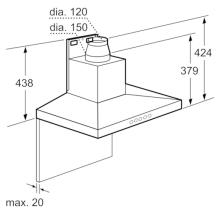
slot facing downwards

Measurements in mm



* from upper edge of pan support

Measurements in mm



Measurements in mm