

# Series 6, Domino Electric hob, 30 cm, surface mount with frame PKF375FP2E







# The radiant hob of the Domino programme: makes cooking and cleaning especially easy.

- The 18 cm cooking zone extendable cooking zone.
- Comfort Profile: elegant, appealing design with bevelled front and metal strips on the side.
- Power Boost: up to 20% more energy when cooking on your electric hob.
- **Restart**: restores hob settings in case of an unintentional hob switch-off.
- Timer with switch-off function: turns off the assigned cooking zone after the set time.

Product name/family:Vario/Domino cooking zone cera
Built-in / Free-standing:
Energy input:Electric
Total number of positions that can be used at the same time: $2$
Required niche size for installation (HxWxD):38 x x mm
Width of the appliance:
Dimensions:
Dimensions of the packed product (HxWxD): 120 x 380 x 590 mm
Net weight:4.5 kg
Gross weight:
Residual heat indicator:yes
Location of control panel: Front
Basic surface material:Ceramic
Color of surface:Black, Alu, brushed
Length electrical supply cord:
Connection rating:
Fuse protection:
Voltage:
Frequency:



HEZ32WA00 Wireless food thermometer
HEZ390090 Wok Set consisting of 3 Items
HEZ394301 Connecting strip



### Series 6, Domino Electric hob, 30 cm, surface mount with frame PKF375FP2E

# The radiant hob of the Domino programme: makes cooking and cleaning especially easy.

- 30 cm: space for 2 pots or pans.

#### Flexibility of cooking zones

- Dual zone: use regular or larger cookware on the expandable cooking zone.
- Cooking zone middle: 120 mm, 180 mm, 1 KW (max. power 2.3 KW)
- Cooking zone middle: 145 mm, 1.2 KW

#### Usage convenience

- DirectSelect touch control: directly control the power with imprinted touch bar.
- 17 power levels: precisely adapt the heat with 17 power levels (9 main levels and 8 intermediate levels).
- Switch off timer for every cooking zone
- -: switches off the cooking zone at the end of the time set (e.g. for boiled eggs).
- Timer
- -: an alarm sounds at the end of the time set (e.g. for pasta).
- Count-up timer
- -: shows how much time has passed since starting the timer (e.g. for potatoes).

#### Time saving & efficiency

- Front: boil water more quickly thanks to 20% more energy than at the highest standard level.
- ReStart Function: in case of unintentional switch-off, restore all previous settings by switching on the hob again within 4 seconds.

#### Design

- Comfort profile

#### Safety

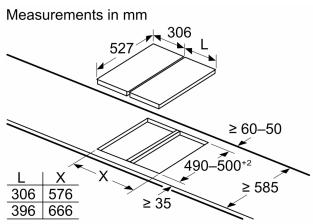
- 2 stage residual heat indicator: indicates which cooking zones are still hot or warm
- Childproof lock: prevent unintended activation of the hob.
- Main switch: switch off all cooking zones at the touch of a button.
- Power on indicator light: indicates if the hob is heating.
- Safety switch-off: for safety reasons, heating stops after a preset time without interaction (customizable).
- Energy consumption display: shows the electricity consumption of the last cooking process.

#### Installation

- Dimensions of the product (HxWxD mm): 38 x 306 x 527
- Required niche size for installation (HxWxD mm) : 38 x 270 x (490 500)
- Min. worktop thickness: 16 mm
- Connected load: 3500 W
- Power cord: Power cord length 1m, Cable included
- adapted to be connected to 1-phase installation

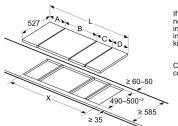


### Series 6, Domino Electric hob, 30 cm, surface mount with frame PKF375FP2E



If two or more elements are installed right next to one another, one or several installation kits are required (2 elements 1 installation kit, 3 elements 2 installation kits, etc.)

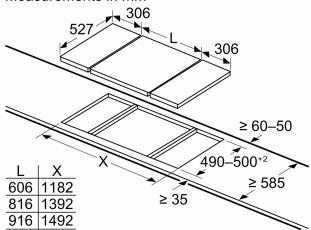
Measurements in mm Picture for the table Domino combination possibilities with corresponding devices and cutout dimensions



If two or more elements are installed right next to one another, one or several installation kits are required (2 elements 1 installation kit, 3 elements 2 installation kits, etc.)

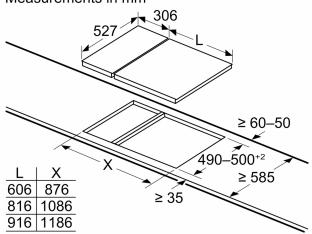
Cutout dimension (X) depending on the combination (see combination table)





When installing two Domino units right next to a hob, two assembly kits (HEZ394301) are required

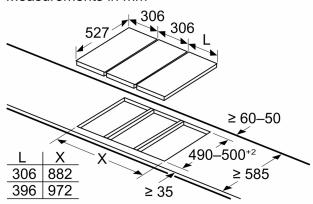
### Measurements in mm



When installing two Domino units right next to a hob, two assembly kits (HEZ394301) are required



### Measurements in mm



If two or more elements are installed right next to one another, one or several installation kits are required (2 elements 1 installation kit, 3 elements 2 installation kits, etc.)

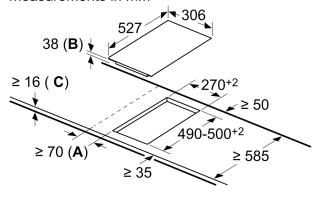
measurements in mm Domino combination options with corresponding appliance and cut-out dimensions

#### Width category: Appliance width:

A B C D L X							
2x30	306	306	-	-	612	576	
1x30, 1x40	306	396	-	-	702	666	
1x30, 1x60	306	606	-	-	912	876	
1x30, 1x70*	306	710	-	-	1016	980	
1x30, 1x80	306	816	-	-	1122	1086	
1x30, 1x90	306	916	-	-	1222	1186	
2x40	396	396	-	-	792	756	
1x40, 1x60	396	606	-	-	1002	966	
1x40, 1x70*	396	710	-	-	1106	1070	
1x40, 1x80	396	816	-	-	1212	1176	
1x40, 1x90	396	916	-	-	1312	1276	
3x30	306	306	306	-	918	882	
2x30, 1x40	306	306	396	-	1008	972	
2x30, 1x60	306	306	606	-	1218	1182	
2x30, 1x70*	306	306	710	-	1322	1286	
2x30, 1x80	306	306	816	-	1428	1392	
2x30, 1x90	306	306	916	-	1528	1492	
1x30, 2x40	306	396	396	-	1098	1062	
1x30, 1x40, 1x60	306	396	606	-	1308	1272	
1x30, 1x40, 1x70*	306	396	710	-	1412	1376	
1x30, 1x40, 1x80	306	396	816	-	1518	1482	
1x30, 1x40, 1x90	306	396	916	-	1618	1582	
2x40, 1x60	396	396	606	-	1398	1362	
4x30	306	306	306	306	1224	1188	
3x30, 1x40	306	306	306	396	1314	1278	
1x30, 1x75	306	750	-	-	1056	1020	
1x40, 1x75	396	750		-	1146	1110	
2x30, 1x75	306	306	750	-	1362	1326	
1x30, 1x40, 1x75	306	396	750	-	1452	1416	

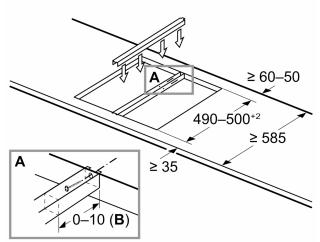
<sup>\*</sup> Not possible with 70 cm induction hob

#### measurements in mm



- **A**: Minimum distance from the hob cut-out to the wall.
- B: Recessed depth
- C: With fitted oven underneath min. 20, possibly more; see space requirements for the oven.

### Measurements in mm Assembly kit (HEZ394301) for Domino



B: Dependent on the cut-out depth