


Series 6, Induction hob, 80 cm, Black, PIV851FB1E









Optional accessories

 $\begin{array}{ll} \mbox{HEZ9FE280} & \mbox{Iron pan } \varnothing \ 18 \ / \ 28 \ \mbox{cm} \\ \mbox{HEZ9SE030} & \mbox{Set of 2 pots and 1 pan} \end{array}$

HEZ9SE040 4 pieces Set HEZ9SE060 6 pieces Set

HEZ390090 Wok Set consisting of 3 Items HEZ9ES100 Espresso maker 4 cups

The Induction hob: Faster than gas and ceramic hobs, induction is easier to clean and more energy efficient.

- **DirectSelect**: Direct, simple selection of the desired cooking zone, power and additional functions.
- U-Bevel: Elegant, appealing design with bevelled front and sides.
- PowerBoost: up to 50% more power for faster heating on your induction hob.
- If you turn off the cooktop it saves the last selected setting for a short time. If the cooktop is switched of within a short time again the former settings are still available.
- Timer with switch-off function: Turns off the assigned cooking zone after the set time.

Technical Data

Product name/family:	Cooking zone ceramic	
Built-in / Free-standing:	Built-in	
Energy input:	Electric	
Number of cooking zones:	5	
Min. required niche size for installation (HxWxD):51 x 750-750 x		
490-500 mm		
Width of the appliance:	802 mm	
Dimensions:	51 x 802 x 522 mm	
Dimensions of the packed product (HxWx	D): 126 x 953 x 603 mm	
Net weight:	13.6 kg	
Gross weight:	17.3 kg	
Residual heat indicator:	Separate	
Location of control panel:	Front	
Basic surface material:	Ceramic glass	
Color of surface:	Black	
Length electrical supply cord:	110.0 cm	
EAN code:	4242002870427	
Voltage:	220-240 V	
Frequency:	50; 60 Hz	





Series 6, Induction hob, 80 cm, Black, PIV851FB1E

The Induction hob: Faster than gas and ceramic hobs, induction is easier to clean and more energy efficient.

Design

- Three sided bevelled frameless finish
- 80 cm: space for 5 pots or pans.

Flexibility of cooking zones

- Cooking zone front left: 180 mm, 1.8 KW (max. power 3.1 KW)
- Cooking zone rear left: 145 mm, 1.4 KW (max. power 2.2 KW)
- Cooking zone middle: 240 mm, 2.2 KW (max. power 3.7 KW)
- Cooking zone rear right: 145 mm , 1.4 KW (max power 2.2 KW)
- Cooking zone front right: 210 mm, 2.2 KW (max. power 3.7 KW)

Usage convenience

- DirectSelect: directly control the power with the imprinted touch bar.
- Variable 17-stage power settings for each zone: precisely adapt the heat with 17 power levels (9 main levels and 8 intermediate levels).
- Timer for all zones
- -: switches off the cooking zone at the end of the time set (e.g. for boiled eggs).
- Timer shows how long the cooktop is in use
- -: an alarm sounds at the end of the time set (e.g. for pasta).

Time saving & efficiency

- PowerBoost function for all zones
- -: boil water faster thanks to 50% more energy than at the highest standard level.
- QuickStart function: when switching on, the hob automatically selects the cooking zone with cookware (when placed on a zone whilst the hob is off).
- ReStart function: in case of unintentional switch-off, this feature restores all previous settings by switching on the hob again within 4 seconds

Safety

- 2 stage residual heat indicator for each zone: indicates which cooking zones are still hot or warm.
- Control panel lock: prevent unintended activation of the hob.
- Freeze function: wipe overboiled liquids without unintentionally changing settings (blocking all touch buttons for 30 seconds).
- Main on/off switch: switch off all cooking zones at the touch of a button.
- Safety cut-out switch-off: for safety reasons, heating stops after a preset time if not used (possible to customise).
- Energy consumption display: shows the electricity consumption of the last cooking process.

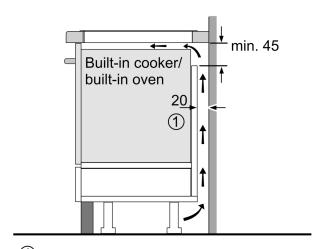
Installation

- Dimensions of the product (HxWxD mm): 51 x 802 x 522
- Required niche size for installation (HxWxD mm) : 51 x 750 x (490 500)
- Min. worktop thickness: 16 mm

- Connected load: 7.4 KW
- Power management options for 16A, 13A or 10A connection: limit the maximum power if needed (depends on fuse protection of electric installation).
- Power cord: 1.1 m, Cable included

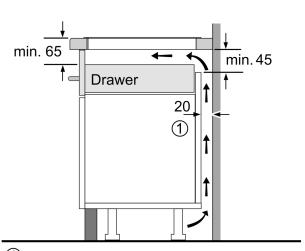


Series 6, Induction hob, 80 cm, Black, PIV851FB1E



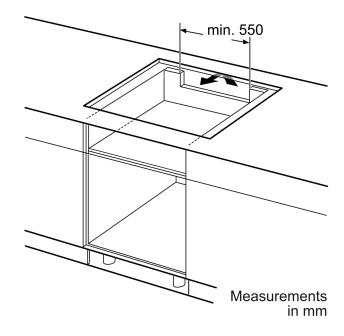
① Ventilation gap must be present

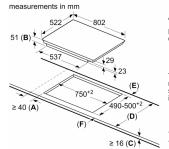
All measurements in mm



Ventilation gap must be present.

Measurements in mm





- A: Minimum distance from the hob cut-out to the wall.
 B: Recessed depth
 C: The clearance between the surface of the worktop and the top of the front of the oven must be 30 mm. See space requirements for the oven.

The worktop into which the hob is installed must withstand loads of approx. 60 kg; suitable substructures must be used if required.

D	E	F
585-600	50	≥ 35
> 600	> 50	> 50