

Series 6, Built-in fridge-freezer with freezer at bottom, 177.2 x 55.8 cm, soft close flat hinge KIN86ADD0





Optional accessories

KSZGGM00 Butter box



The spacious built-in fridge-freezer with VitaFresh XXL near <0°>, No Frost and constant temperature level keeps your food fresh for longer.

- VitaFresh XXL <0°C>: keeps food fresh for longer in extra-large climate-controlled fridge drawers.
- **No Frost**: never defrost again, thanks to perfect protection from ice formation that saves time and effort.
- Eco Airflow: maintains optimal air circulation and a constant temperature level throughout the cooling area.
- **Two cooling systems**: separately controllable fridge and freezer compartments
- LED lighting: all your items in perfect view.

Technical Data

Energy Efficiency Class ¹ :	D
Average annual energy consumption in kilowatt hour per year	
(kWh/a):	186 kWh/annum
Sum of volume of frozen compartments:	
Sum of volume of chill compartments:	184 l
Airborne acoustical noise emissions :	35 dB(A) re 1pW
Airborne acoustical noise emission class:	В
Built-in / Free-standing:	Built-in
Door panel options:	Possible but accessory
Height:	1772 mm
Width of the appliance:	558 mm
Depth:	548 mm
Net weight:	58.7 kg
EAN code:	
Fuse protection:	10 A
Door hinge:	Right reversible
Voltage:	
Frequency:	50 Hz
Length electrical supply cord:	230.0 cm
Number of compressors:	1
Number of independent cooling systems:	2
Interior ventilator:	No
Reversible Door Hinge:	Yes
Number of Adjustable Shelves in fridge comp	artment:2
Shelves for Bottles:	Yes
Frost free system:	Freezer
Installation typology:	Integrated





Series 6, Built-in fridge-freezer with freezer at bottom, 177.2 x 55.8 cm, soft close flat hinge KIN86ADD0

The spacious built-in fridge-freezer with VitaFresh XXL near <0°>, No Frost and constant temperature level keeps your food fresh for longer.

- Built-in fridge-freezer
- easy Installation
- Fixed hinge, SoftClosing Door dampens door movement, for smooth and effortless closure

Performance and Consumption

- EU19_EEK_D: D
- Total Volume : 260 l
- Annual Energy Consumption: 186 kWh/a
- Noise Level : 35 dB , EU19_Noise emission class_D: B

Functions

- Bright interior LED fridge light in fridge section

Design features

- NO_FROST_NEU_BL, never have to defrost ever again
- Separate, electronic temperature control with LED display
- Super Cooling: automatic deactivation
- Two separate cooling circuits allow independent temperature control and prevents the transference of humidity between the fridge and freezer cavity
- Optical and accoustical
- EU19_Fast freezer facility_D
- VarioZone adaptable storage for more flexibility

Design features

- Net Fridge Volume : 184 l
- 4 safety glass shelves in fridge compartment of which 2 are height adjustable
- 1 removable door storage compartments.
- Metal bottle rack
- Door shelves in fridge door: 1 large and 1 small.
- 3 door trays, including 1x dairy compartment

Freshness System

- 1 VitaFresh drawer with humidity control - Fruits and vegetables retain vitamins and stay fresh for longer

Food freshness system

- Net Freezer Volume : 76 l
- Freezing capacity 24h : 8 kg
- SuperFreeze function with automatic deactiviation
- Temperature rise time : EU19_Temperature rise time_D: 11 H
- 3 freezer drawers

Dimension and installation

- Dimensions: 177.2 cm H x 55.8 cm W x 54.8 cm D
- Niche Dimensions: 177.5 cm H x 56 cm W x 55 cm D

Key features - Fridge section

- Right hinged door, door reversible
- Height adjustable front feet
- Climate Class: SN-ST
- 220 240 V
- Length of power cord:230 cm

Key features - Freezer section

- 1 x ice cube tray

Country Specific Options

- Based on the results of the standard 24-hour test. Actual consumption depends on usage/position of the appliance.

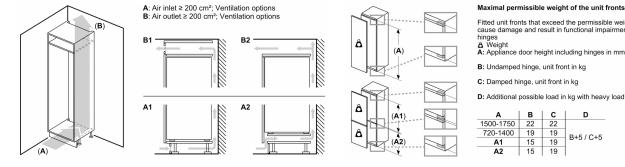
Design features

Dimension and installation

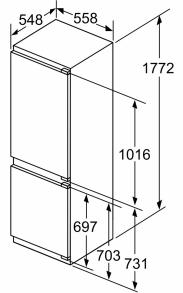
Additional features



Series 6, Built-in fridge-freezer with freezer at bottom, 177.2 x 55.8 cm, soft close flat hinge **KIN86ADD0**



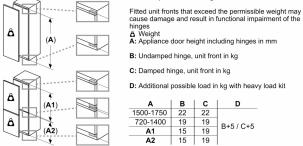
Measurements in mm



min. 40 Front panel B B overhang 041+B 065+B max.) E 727+A 703+A (min.) (max.) Lower edge of ŤΑ front panel ÎΑ

The specified unit door dimensions are valid for a door gap of 4 mm.

measurements in mm



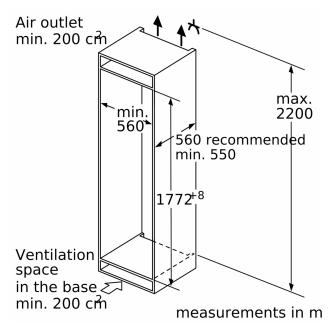
B: Undamped hinge, unit front in kg C: Damped hinge, unit front in kg D: Additional possible load in kg with heavy load kit
 A
 B
 C

 1500-1750
 22
 22

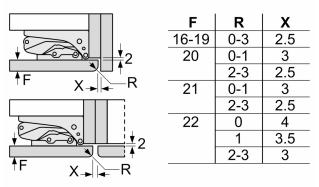
 720-1400
 19
 19

 A1
 15
 19

 A2
 15
 19
D B+5 / C+5



measurements in mm Recommended gap dimensions for flat hinges



The gap dimensions recommended in the table must be adhered to in order to ensure that appliance doors do not collide with anything when they are opened, and to avoid causing damage to kitchen units.