


# Series 6, built-under dishwasher, 60 cm, Black inox SMP66MX05A











SMZ5150AU Kick panel stainless steel

SMZ5300 GlassSecure Tray

SGZ1010 inlet and outlet hose extention SMZ2014 Rack insert for stemware dishwasher

SMZ5000 Dishwashing aid set SMZ5001 Baby care kit

SMZ5002 Silver polishing cassette

SMZ5005 Compensating + fixing kit, stainl. steel

## Dishwasher with a hidden control panel and innovative InfoLight wash status.

- ExtraDry: option for additional drying.
- Rackmatic: top basket adjustable on three levels offers additional space, especially for tall dishes.
- AquaStop: Bosch's warranty in case of water damage throughout the lifetime of the appliance.\*
- Child door lock: Prevents accidental opening of the dishwasher.

Maximum number of place settings:	15
Water consumption in litres per cycle of the e	eco programme:12.2 l
Built-in / Free-standing:	Built-in
Height of removable worktop:	0 mm
Dimensions of the product (HxWxD):	815 x 598 x 573 mm
Min. required niche size for installation (HxW	xD):815-875 x 600 x
550 mm	
Depth with open door 90 degree:	
Adjustable feet:	Yes - all from front
Maximum adjustability feet:	60 mm
Adjustable plinth:	Adjustable plinth
Net weight:	38.6 kg
Gross weight:	40.5 kg
Connection rating:	
Fuse protection:	10 A
Voltage:	
Frequency:	50; 60 Hz
Length electrical supply cord:	
Plug type:	AU plug
Length inlet hose:	165 cm
Length outlet hose:	190 cm
EAN code:	4242005288236
Installation typology:	Built-under





## Series 6, built-under dishwasher, 60 cm, Black inox SMP66MX05A

### Dishwasher with a hidden control panel and innovative InfoLight wash status.

#### Capacity

- Capacity: 15 place settings place settings

#### **Consumption rates**

- 4 stars Star energy rating, 5,0 stars Star WELS water rating. AU WELS Registration Number: D02607.
- Water consumption of 12.2 litres per wash using Eco in accordance with AS/NZS 6400 and Energy consumption of 245 kWh per year using the Eco program seven times per week. Consumption is based on cold water connection and is tested in accordance with AS/NZS 2007.2

#### Design

- Stainless steel interior tub
- Hidden control buttons integrated into the top of the door

#### **Wash Programs and Options**

- 6programmes:
- - Auto Intensive: Pots & Pans. Baked-on food & grease 65-75 °C,
- Auto Wash: automatic wash & dry for Mixed loads & soil levels  $45\text{-}65~^{\circ}\text{C}.$
- Eco Wash: Energy efficient wash & dry. Mixed loads & soil levels 45  $^{\circ}\text{C}\text{,}$
- - Glass Wash: Sensitive glassware, crystal, & fine china 40 °C,
- -- Quick Wash, 60 minutes: Quick wash & dry in 60 minutes. Mixed loads & soil levels 65 °C,
- - Quick Wash, 29 minutes (with use of rinse aid): Express wash only. Lightly soiled dishes 45  $^{\circ}\mathrm{C}$
- 3 special options:
- SpeedPerfect: Up to 50% faster wash time.,
- - HalfLoad: For half loads, reduces energy, water  $\&\ time.,$
- - ExtraDry: Provides an even better drying result.
- Machine Care: Helps remove grime and limescale buildup for optimum performance.

#### Performance

- hydryoDry heat exchanger assists with condensation to help dry dishes
- DosageAssist™: Maximises the effectiveness of detergent tablets.
  The tablet is dropped into a specially engineered tray and is completely dissolved. For superior cleaning performance and a quieter wash.
- EcoSilence Drive® quiet and energy-efficient brushless motor (BLDC)
- BLDC Main Pump: Variable water & spray pressure to achieve optimum cleaning results BLDC Drain Pump: Fast and extra quiet draining of water, no gargling sounds
- AutoBrilliance™: Automatic detergent and rinse aid sensor
- 5 Spray levels for maximum water contact and optimum wash results
- 3 stage self-cleaning filter system: design that helps reduce the need to wash the filter and prevents blockages

#### **Flexibility**

- VarioDrawer™: Provides an extra loading level for cutlery and utensils
- RackmaticPlus™: 3-stage top basket can be adjusted to three height levels to maximise convenience
- Low friction wheels on bottom basket
- Rack Stopper to prevent derailing of bottom basket
- 2 foldable racks in top basket
- 2 folding plate racks in bottom basket
- Moveable cutlery basket in lower basket
- 2 foldable cup shelves in top basket
- 2 folding plate racks in bottom basket
- Tall glass / champagne glass racks

#### Convenience

- Very quiet operation 44 dB
- InfoLight® program status indicator
- Time remaining display
- Audible program end
- Time delay start: Delay program start time by 1-24 hours to suit your schedule

#### Safety

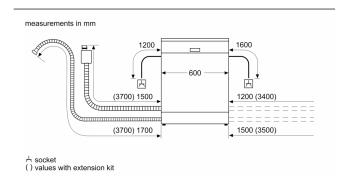
- AquaStop™ Plus: Water supply device with lifetime anti-flood protection
- Child door lock

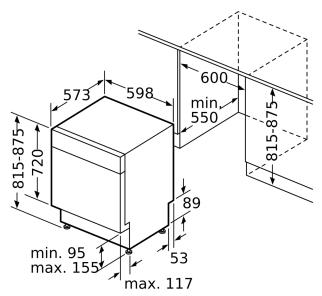
#### Product Dimensions (H x W x D)

- Height 815-875 mm x Width 598 mm x Depth 573 mm



# Series 6, built-under dishwasher, 60 cm, Black inox SMP66MX05A





measurements in m