

Why choose Bosch?



World's No. 1 Dishwasher brand.*

With over 50 years of innovation and success in dishwasher manufacturing, you can count on Bosch's brand promise of superior quality and reliability to deliver perfect washing results.

*Source: Euromonitor, volume sales, 2020.



Quality comes from experience.

All Bosch products are manufactured to highest possible standards, using only premium quality materials. We undertake quality and endurance tests for our products under continuous usage conditioning. Not a single appliance leaves our factory until it has been proven to meet our high standards.



Extremely quiet operation.

Bosch dishwashers are so quiet you won't even hear them running. With a brushless motor and advanced sound insulation technology for extremely quiet operation from just 40dB. Quieter than light rain.



Extensive Customer Service Network.

Our friendly Bosch Customer Care team is on-hand to provide competent, reliable assistance. Before or after purchase, the Bosch team will be happy to advise you on products, their use and special functions. To get in contact with our Bosch team, call us on 0800 245 700 or email us at aftersales.nz@bshg.com.



RS WARRANT V

Reliability Guaranteed.

We offer a 2 year manufacturer warranty on all our appliances, plus a 10 year warranty against rusting-through of the dishwasher's stainless steel inner tub and an AquaStop Plus anti-flood protection guaranteed for the life of the dishwasher. The appliance must be registered with the warranty card or online at www.bosch-home.co.nz/mybosch



Home Connect* - Connect your household.

With Home Connect, you can control your Home Connect enabled appliances easily: From the washing machine to the cooktop, to the rangehood or the coffee machine. The Home Connect app gives you access to all the relevant information at any time. It can not only switch your appliances with Home Connect on and off, it can also select programs, adjust timers, set appliances to eco mode and much more.

Find out how Home Connect can help your household become more efficient and safer at the touch of a button at www.home-connect.co.nz



Why not try the app?

Experience it yourself: download the free Home Connect app and try Home Connect even if you don't have an appliance.



Home Connect Extra 0



Advanced technologies from Bosch.*

PerfectDry.#

PerfectDry is a clever function unique to Bosch, which saves energy by using natural minerals in our Zeolith technology for optimal drying of plates, pans, glasses and even plastic items. PerfectDry based on Zeolith can be found in selected Series 8 dishwashers.

ActiveWater technology.

This innovative rinsing technology maximises efficiency and ensures excellent cleaning results. Water and energy are saved through targeted water distribution, optimised filter technology, faster heating and higher pump performance for increased water circulation.

AquaSensor and LoadSensor.

The AquaSensor monitors the progress of the wash and decides the exact temperature, duration and amount of water used, based on the soiling of the water. The LoadSensor detects the load weight by a rotary speed sensor, which recognises the water level. This optimises water usage for half or partial loads, resulting in savings for your utility bills.

Extra Clean Zone.*

The Extra Clean Zone provides an even better cleaning result thanks to three rotating nozzles that provide more intense soaking and deeper cleaning of items placed directly over them.

Bosch Dishwashers.

Series 8: Best in class.

Our Series 8 range combines cutting-edge design and advanced technologies for optimum cleaning performance and hygiene. Their high Water and Energy Star rating helps cut down your utility bills, the MaxFlex Pro baskets offer you the ultimate flexibility in loading solutions and they are exceptionally quiet from 40dB (ExtraQuiet program).

Series 6: The top performer.

Our Series 6 range comes packed with technology, from energy and water saving modes to quick washes for when time is limited. They also feature MaxFlex baskets for flexible loading solutions to accommodate dishes of all shapes and sizes.

Series 4: Your everyday dishwasher.

Our Series 4 range offers great value for money whilst maintaining Bosch high quality and reliability standards. They include advanced energy and resource saving features and VarioFlex baskets that have foldable racks.

Series 2: A great fit for first-time dishwasher buyers.

Our Series 2 dishwasher range offers brilliant cleaning results with auto program and fast wash option.

Freestanding Dishwashers

Stainless steel















Series 8

SMS8ZDI01A Performance

14 place setting capacity 4 Star Energy rating

5 Star WELS Water rating 42dB(A) operating noise 40dB(A) ExtraQuiet

program Dosage Assist EcoSilence Drive PerfectDry Extra Clean Zone

Design

Time remaining display with touch sensitive buttons

Stainless steel tub Anti-Fingerprint finishing

Programs and Options

8 wash programs including Auto 65-75°, Auto 35-45°, Extra Quiet 50°, Favourite 5 wash options including

Hygiene Plus, SpeedPerfect, Intensive and Machine Care

Convenience

Home Connect Time delay & Remote start MaxFlex Pro basket system

Extra Space 3rd basket for additional loading capacity

EmotionLight internal lighting

Safety

AquaStop anti-flood protection Child door lock

Accessories

Cutlery basket and large item spray head

Dimensions (HxWxD)

845 x 600 x 600mm (height with top removed: 815mm)

Exclusive model, see website for stockists.

Series 8 SMS8EDI01A

Performance

14 place setting capacity 4 Star Energy rating 5 Star WELS Water rating 42dB(A) operating noise 40dB(A) ExtraQuiet program Dosage Assist EcoSilence Drive Efficient Dry auto door opening

Extra Clean Zone Design

Time remaining display with touch sensitive buttons Stainless steel tub

Anti-Fingerprint finishing

Programs and Options

8 wash programs including Auto 65-75°, Auto 35-45°, Extra Quiet 50°. Favourite

4 wash options including Hygiene Plus, SpeedPerfect, Efficient Dry and Machine Care

Convenience

Home Connect Time delay & Remote start MaxFlex Pro basket system

Extra Space 3rd basket for additional loading capacity

Safety

AquaStop anti-flood protection Childproof control lock

Accessories

Cutlery basket and large item spray head

Dimensions (HxWxD)

845 x 600 x 600mm (height with top removed: 815mm)

Series 6 SMS6HCI01A

Performance

15 place setting capacity 4 Star Energy rating 5.5 Star WELS Water rating 44dB(A) operating noise 42dB(A) ExtraQuiet program Dosage Assist EcoSilence Drive

Design

Time remaining display with touch sensitive buttons

Extra Clean Zone

Stainless steel tub Anti-Fingerprint finishing

Programs and Options

8 wash programs including Pots&Pans 70°. Auto 35-45°, Extra Quiet 50°, Favourite

4 wash options including Hygiene Plus, SpeedPerfect, Extra Dry and Machine Care

Convenience

Home Connect Time delay & Remote start MaxFlex basket system VarioDrawer (upper cutlery drawer)

Safety

AquaStop anti-flood protection Child door lock

Accessories

Cutlery basket and large item spray head

Dimensions (HxWxD)

845 x 600 x 600mm (height with top removed: 815mm)

Exclusive model, see website for stockists.

Series 6 SMS6HAI01A

Performance

14 place setting capacity 4 Star Energy rating 5 Star WELS Water rating 44dB(A) operating noise Dosage Assist EcoSilence Drive Extra Clean Zone

Design

Time remaining display with hidden control buttons

Stainless steel tub Anti-Fingerprint finishing

Programs and Options

6 wash programs including Pots&Pans 70°. Auto 35-45°, Quick 1h 65°, Favourite 4 wash options including Hygiene Plus, SpeedPerfect, Extra Dry and Machine Care

Convenience

Home Connect Time delay & Remote start MaxFlex basket system

Safety

AquaStop anti-flood protection Child door lock

Accessories

Cutlery basket and large item spray head

Dimensions (HxWxD)

845 x 600 x 600mm (height with top removed: 815mm)

Series 4 SMS4HVI01A

Performance

14 place setting capacity 4 Star Energy rating 4 Star WELS Water rating 46dB(A) operating noise Dosage Assist EcoSilence Drive

Design

Time remaining display Polinox tub Anti-Fingerprint finishing

Programs and Options

6 wash programs including Pots&Pans 70°, Glass 40°, Quick 65°, Favourite

4 wash options including Hygiene Plus, SpeedPerfect, Extra Dry and Machine Care

Convenience

Home Connect Time delay & Remote start VarioFlex basket system VarioDrawer (upper cutlery drawer)

Safety

AquaStop anti-flood protection Child door lock

Accessories

Cutlery basket and large item spray head

Dimensions (HxWxD)

845 x 600 x 600mm (height with top removed: 815mm)

Series 4 SMS4HTI01A

Performance

14 place setting capacity 4 Star Energy rating 4 Star WELS Water rating 46dB(A) operating noise Dosage Assist EcoSilence Drive

Design

Time remaining display Polinox tub

Anti-Fingerprint finishing

Programs and Options

6 wash programs including Pots&Pans 70°, Glass 40°, Quick 65°, Favourite

4 wash options including Hygiene Plus, SpeedPerfect, Extra Dry and Machine Care

Convenience

Home Connect Time delay & Remote start VarioFlex basket system

Safety

AquaStop anti-flood protection Child door lock

Accessories

Cutlery basket and large item spray head

Dimensions (HxWxD)

845 x 600 x 600mm (height with top removed: 815mm)

Choose the right design for your kitchen.

Freestanding

Freestanding dishwashers can be installed anywhere in your kitchen.

- ► Designed to stand alone, but fit easily into a cabinet space
- ► Removable worktop (to accommodate a bench top)
- ► Elegant curved fascia



Built-under

Built-under dishwashers fit into a new or existing kitchen with style.

- ▶ Flat control panel
- Adjustable height for flush fit
- The 45cm slimline built-under dishwasher is ideal for kitchens with limited space



Built-under Dishwashers

PerfectDry

Stainless steel

White

Series 6 SMS6HCW01A

Performance

15 place setting capacity 4 Star Energy rating 5.5 Star WELS Water rating 44dB(A) operating noise 42dB(A) ExtraQuiet program Dosage Assist

EcoSilence Drive Extra Clean Zone

Design

Time remaining display with touch sensitive buttons Stainless steel tub

Programs and Options

8 wash programs including Pots&Pans 70°, Auto 35-45°, Extra Quiet 50°, Favourite 4 wash options including Hygiene Plus, SpeedPerfect, Extra Dry and Machine Care

Convenience

Home Connect Time delay & Remote start MaxFlex basket system VarioDrawer (upper cutlery drawer)

Safety

AquaStop anti-flood protection Child door lock

Accessories

Cutlery basket and large item spray head

Dimensions (HxWxD)

845 x 600 x 600mm (height with top removed: 815mm)



SMS2ITW01A

Performance

13 place setting capacity 3.5 Star Energy rating 4 Star WELS Water rating 48dB(A) operating noise Dosage Assist EcoSilence Drive

Design

Wash status display Polinox tub

Programs and Options

5 wash programs including Pots&Pans 70°, Quick 65°, Favourite 4 wash options including Hygiene Plus, SpeedPerfect, Extra Dry and Machine Care

Convenience

Home Connect Time delay & Remote start

Safety

AquaStop anti-flood protection Child door lock

Accessories

Cutlery basket

Dimensions (HxWxD)

845 x 600 x 600mm (height with top removed: 815mm)



Series 8 SMU8ZDS01A

Performance

14 place setting capacity 4 Star Energy rating 5 Star WELS Water rating 42dB(A) operating noise 40dB(A) ExtraQuiet program Dosage Assist EcoSilence Drive PerfectDry

Extra Clean Zone Design

Time remaining display with touch sensitive buttons

Stainless steel tub Anti-Fingerprint finishing

Programs and Options

8 wash programs including Auto 65-75° Auto 35-45°, Extra Quiet 50°, Favourite

4 wash options including Hygiene Plus, SpeedPerfect, Extra Dry and Machine Care

Convenience

Home Connect Time delay & Remote start MaxFlex Pro basket

system Extra Space 3rd basket for additional loading capacity

Safety

AquaStop anti-flood protection Child door lock

Accessories

Cutlery basket and large item spray head

Dimensions (HxWxD)

815 - 875 x 598 x 573mm



Series 6 SMU6HCS01A

Performance

15 place setting capacity 4 Star Energy rating 5.5 Star WELS Water rating 44dB(A) operating noise 42dB(A) ExtraQuiet program Dosage Assist EcoSilence Drive

Extra Clean Zone

Design Time remaining display with touch sensitive buttons

Stainless steel tub Anti-Fingerprint finishing

Programs and Options

8 wash programs including Pots&Pans 70°. Auto 35-45°, Extra Quiet 50°. Favourite

4 wash options including Hygiene Plus, SpeedPerfect, Extra Dry and Machine Care

Convenience

Home Connect Time delay & Remote start MaxFlex basket system VarioDrawer (upper cutlery drawer)

Safety

AquaStop anti-flood protection Child door lock

Accessories

Cutlery basket and large item spray head

Dimensions (HxWxD)

815 - 875 x 598 x 573mm



Series 4 SMU4HVS01A

Performance

14 place setting capacity 4 Star Energy rating 4 Star WELS Water rating 46dB(A) operating noise Dosage Assist EcoSilence Drive

Design

Time remaining display Polinox tub Anti-Fingerprint finishing

Programs and Options

6 wash programs including Pots&Pans 70°, Glass 40°, Quick 65°, Favourite

4 wash options including Hygiene Plus, SpeedPerfect, Extra Dry and Machine Care

Convenience

Home Connect Time delay & Remote start VarioFlex basket system VarioDrawer (upper cutlery drawer)

Safety

AquaStop anti-flood protection Child door lock

Accessories

Cutlery basket and large item spray head

Dimensions (HxWxD)

815 - 875 x 598 x 573mm



Series 4 SMU4HTS01A

Performance

14 place setting capacity 4 Star Energy rating 4 Star WELS Water rating 46dB(A) operating noise Dosage Assist EcoSilence Drive

Design

Time remaining display Polinox tub Anti-Fingerprint finishing

Programs and Options

6 wash programs including Pots&Pans 70°, Glass 40°, Quick 65°, Favourite

4 wash options including Hygiene Plus, SpeedPerfect, Extra Dry and Machine Care

Convenience

Home Connect Time delay & Remote start VarioFlex basket system

Safety

AquaStop anti-flood protection Child door lock

Accessories

Cutlery basket and large item spray head

Dimensions (HxWxD)

815 - 875 x 598 x 573mm

Semi-integrated

Integrate your dishwasher for a seamless look

- Can be fitted with a door panel to match the design of your kitchen cabinetry#
- Continuous kick panel^ provides seamless integration



Fully integrated

Fully integrated and designed to fit your new kitchen to perfection.

- ► Can be concealed entirely behind a door panel to match the design of your kitchen cabinetrv#
- ► Control panel neatly integrated into the top of the dishwasher doo
- ► Continuous kick panel^ provides seamless integration



*Door panel not included. ^Optional stainless steel kick panel accessory available (SMZ5150AU). For more accessories and spare parts, visit www.bosch-home.co.nz/shop

Integrated Dishwashers

Slimline 45cm width

Semi-integrated

Fully integrated



Black



Series 6 SMP66MX05A

Performance

15 place setting capacity 4 Star Energy rating 5 Star WELS Water rating 44dB(A) operating noise Dosage Assist EcoSilence Drive

Design

Infol ight wash status Stainless steel tub Brushed black finishing

Programs and Options

6 wash programs including Auto 65-75°, Glass 40°, Quick 65°, Express 45°.

4 wash options including SpeedPerfect, Half Load, Extra Dry and Machine

Convenience

Time delay Flex basket system VarioDrawer (upper cutlery drawer)

Safety

AquaStop anti-flood protection Child door lock

Accessories

GlassSecure Tray, Cutlery basket & large item spray

Dimensions (HxWxD)

815 - 875 x 598 x 573mm



Series 6 SPU6IMS01A

Performance

11 place setting capacity 3.5 Star Energy rating 4 Star WELS Water rating 46dB(A) operating noise Dosage Assist EcoSilence Drive

Design

Time remaining display Stainless steel tub

Programs and Options

6 wash programs including Pots&Pans 70°, Glass 40°, Quick 1h 65°, Favourite 4 wash options including

Hygiene Plus, SpeedPerfect, Extra Dry and Machine Care

Convenience

Home Connect Time delay & Remote start MaxFlex basket system VarioDrawer (upper cutlery drawer)

Safety

AquaStop anti-flood protection Child door lock

Dimensions (HxWxD)

815 - 875 x 448 x 573mm



Series 4 SMI4HTS01A

Performance

14 place setting capacity 4 Star Energy rating 4 Star WELS Water rating 46dB(A) operating noise Dosage Assist EcoSilence Drive

Design

Time remaining display Polinox tub Anti-Fingerprint finishing

Programs and Options

6 wash programs including Pots&Pans 70°, Glass 40°, Quick 65°, Favourite

4 wash options including Hygiene Plus, SpeedPerfect, Extra Dry and Machine Care

Convenience

Home Connect Time delay & Remote start VarioFlex basket system

Safety

AquaStop anti-flood protection Child door lock

Accessories

Cutlery basket and large item spray head

Dimensions (HxWxD)

815 - 875 x 598 x 573mm

PerfectDry

Series 8 SBT8ZD801A

Performance

14 place setting capacity 4 Star Energy rating 5 Star WELS Water rating 42dB(A) operating noise 40dB(A) ExtraQuiet program Dosage Assist EcoSilence Drive PerfectDry

Extra Clean Zone

Design

Gap Illumination discreet wash status indicator Stainless steel tub DoorOpen Assist push to open

Programs and Options

8 wash programs including Auto 65-75°, Auto 35-45°, Extra Quiet 50°, Favourite 5 wash options including Hygiene Plus, SpeedPerfect, Intensive and Machine Care

Convenience

Home Connect Time delay & Remote start MaxFlex Pro basket system

Extra Space 3rd basket for additional loading capacity EmotionLight internal

lighting Safety

AquaStop anti-flood protection Child door lock (double push)

Accessories

Cutlery basket and large item spray head

Dimensions (HxWxD)

865 - 925 x 598 x 550mm TALLTUB extra height

Series 6 SMV6HCX01A

Performance

15 place setting capacity 4 Star Energy rating 5.5 Star WELS Water rating 44dB(A) operating noise 42dB(A) ExtraQuiet program Dosage Assist EcoSilence Drive Extra Clean Zone

Design

InfoLight wash status Touch sensitive hidden buttons Stainless steel tub

Programs and Options

8 wash programs including Pots&Pans 70°, Auto 35-45°, Extra Quiet 50°, Favourite 4 wash options including Hygiene Plus, SpeedPerfect, Extra Drv and Machine Care

Convenience

Home Connect Time delay & Remote start MaxFlex basket system VarioDrawer (upper cutlery drawer)

Safety

AquaStop anti-flood protection Child door lock

Accessories

Cutlery basket and large item spray head

Dimensions (HxWxD)

815 - 875 x 598 x 550mm

Series 4 SMV4HTX01A

Performance

14 place setting capacity 4 Star Energy rating 4 Star WELS Water rating 46dB(A) operating noise Dosage Assist EcoSilence Drive

Design

InfoLight wash status Polinox tub

Programs and Options

6 wash programs including Pots&Pans 70°, Glass 40°, Quick 65°, Favourite

4 wash options including Hygiene Plus, SpeedPerfect, Extra Dry and Machine Care

Convenience

Home Connect Time delay & Remote start VarioFlex basket system

Safety

AguaStop anti-flood protection Child door lock

Accessories

Cutlery basket and large item spray head

Dimensions (HxWxD)

815 - 875 x 598 x 550mm

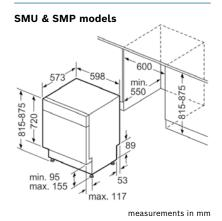
Technical diagrams and installation tip.

All descriptions and technical diagrams are intended as a guide only. For additional technical information, full dimensions and installation details, please visit our website at **www.bosch-home.co.nz** or refer to the instructions and installation manuals supplied with the appliance.

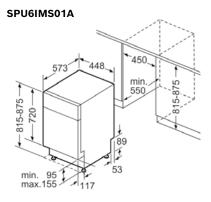
60cm Freestanding

SMS models

60cm Built-under



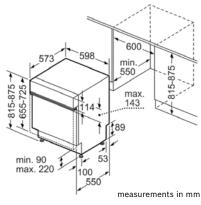
45cm Built-under slimline



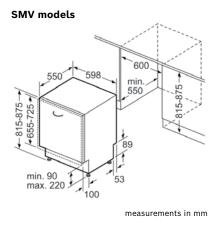
measurements in mm

60cm Semi-integrated

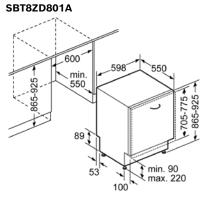
SMI4HTS01A



60cm Fully integrated



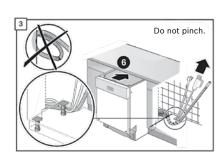
60cm Fully integrated TallTUB



measurements in mm

Installation tip

For all types of dishwasher installation, leave a space of 100 x 50mm for water inlet and outlet.







Advanced features and functions for every need.*

Performance

DosageAssist detergent dispenser.

Unique to Bosch, DosageAssist ensures detergent tablets are dissolved efficiently in a special tray. It prevents the tablets sticking in between dishes, for an enhanced cleaning performance.

EcoSilence Drive.

Our advanced motor has been built to provide you with maximum efficiency, economy and durability while operating. EcoSilence Drive wash and drain pumps work without brushes, resulting in ultra-quiet performance and top results.

SpeedPerfect express wash option.

With this feature, you can look forward to optimal cleaning and drying results in only up to 50% of dishwashing time (depending on model and selected program), without sacrificing any washing and drying results. SpeedPerfect may be activated at any time, or remotely via Home Connect.*

MachineCare.

Maintains the wash quality and reliability of your dishwasher throughout its lifetime. MachineCare helps remove grime and limescale build-up from your dishwasher to keep it clean and fresh. We recommend using this function once a month or after every 30 wash cycles.

Extremely durable Stainless steel or Polinox tub.*

We use high-quality sheets of stainless steel or highly durable, odourless polinox inner tubs. German engineered with robust materials that withstand dents, scratches and discolouration.

Advanced filter system.

The three stage filter cleaning provides a more efficient filtering performance for clean dishes and prevents blockages.

*Features vary depending on model. Please check individual product specifications.

Convenience

Flexible basket loading options.*

VarioFlex: 6 folding racks. MaxFlex: 8 folding racks.

MaxFlex Pro: 14 folding racks and premium handles.

Cutlery Drawer or Extra Space Basket.*

The Cutlery Drawer provides a convenient third loading level for cutlery and utensils. The Extra Space Basket provides additional loading capacity for items such as bowls and mugs.

Rackmatic Plus adjustable basket.

The loading height in the upper or lower basket can be varied by manually adjusting the upper basket between two levels. This feature can still be utilised even with a full load.

Home Connect.#

The Home Connect function opens up totally new possibilities in your home. You can now control and monitor all your appliance remotely and conveniently from your smartphone or tablet, which makes your everyday life even easier – and of course lets you achieve perfect results.

Safety

AquaStop Plus.

The AquaStop Plus system offers 100% protection against water damage. Unlike other anti-flood devices, the AquaStop Plus operates 24 hours a day, 7 days a week, provided the dishwasher is switched on at the mains

Why should you use a dishwasher?

The main thing many people dread after cooking up a storm is the aftermath – washing the stack of pots and plates lying in the sink. Not only does hand washing your dishes take up a lot of time and effort, you also have to worry about broken plates and being in constant contact with chemicals from your dish soap.



Dishwashers provide a hygienic solution to washing various kitchen utensils and crockery. Selected Bosch dishwashers feature the Hygiene Plus wash option that utilises a hotter final rinse, perfect for helping to remove bacteria from your cooking utensils.



Thanks to intelligent sensors and programs a Bosch dishwasher can help you save water. For example the AquaSensor measures the amount of soiling at the end of the pre-rinse cycle, reusing water when it can, saving up to 20% of water for the entire wash.



Dishwashers remove tough stains with their internal high-pressured water jets. Other items such as wine glasses, beer glasses and baby bottles can also be cleaned thoroughly with the help of a dishwasher, as it's able to reach all nooks and crannies.







Extra Space Basket

Discover our Bosch home appliance range.



Washing Machine Range.



Dryer Range.



Floorcare Range.



Refrigeration Range.



Cooktop Range.



Oven and Compact Range.



Rangehood Range.



Freestanding Cooker Range.

BSH Home Appliances Ltd

Level 3, Air New Zealand Building Smales Farm 74 Taharoto Road Takapuna Auckland 0622

> PO Box 33-1033 Takapuna Auckland 0740

Phone: 0800 807 723

Customer Service

Phone: 0800 245 700 Email: aftersales.nz@bshg.com

www.bosch-home.co.nz

Accessories and spare parts

www.bosch-home.co.nz/shop

Home Connect

www.home-connect.co.nz

Follow us at

■ BoschHomeNZ

BoschHomeNZ

■ BoschHomeNewZealand

This publication uses vegetable based inks and environmentally responsible paper. Printed on Sumo Matt stock, which is Forest Stewardship Council® (FSC®) certified, Mixed Source pulp from Responsible Sources.



Paper produced using Elemental Chlorine Free (ECF) and manufactured under the strict ISO14001 Environmental Management System.



Whilst every care has been taken in the preparation of this publication, BSH does not warrant the accuracy or completeness of the information in this publication and BSH reserves the right to alter specifications without notice. To the extent permitted by law, BSH excludes all liability, including negligence, for any loss incurred in reliance on the contents of this publication.

Printed in New Zealand

July 2021