Benchmark® Series - Stainless Steel HSLP451UC





**HSLP451UC** Stainless Steel

The only steam convection oven in its class installs flush, for a European kitchen design.

### **Features & Benefits**

Steam convection cooking cooks meals that are crispy and tender.

Steam cooking maintains more of your vegetables' nutrients, flavors and color.

Designed to fit perfectly above a warming drawer or storage drawer.

The color TFT control panel with SteelTouch® buttons is easy to use.

Installs horizontally for perfect alignment with speed or steam oven.

Reheats leftovers with just-out-of-the-oven taste.

<b>General Properties</b>		
Oven modes	Steam, Steam Convection, Convection Multi- Rack, Reheat, Keep Warm, Defrost, Slow Cook, Proof, Dish Warming, 2 Chicken and 7 Vegetable Programs	
Cleaning type	Steam Clean	
Illumination type	Halogen	
Interior lights	1	
Oven Performance		
Steam element	1,960 W	
Convection element	1,960 W	
Technical Details		
Watts	1,960 W	
Circuit breaker	15 A	
Volts	240 / 208 V	
Volts Frequency	240 / 208 V 60 Hz	
_	·	
Frequency	60 Hz	
Frequency Power cord length	60 Hz 48" Fixed connection,	







Dimensions & Weight	
Overall appliance dimensions (HxWxD)	19 5/8" x 29 3/4" x 22 3/8"
Required cutout size – Standard (HxWxD)	19 1/4" x 28 1/2" x 23 1/2"
Required cutout size – Flush (HxWxD)	20 1/8" x 30" x 23 1/2"
Oven cavity size	1.4 cu. ft.
Net weight	70 lbs
Accessories-Included	

#### Accessories-Optional

Included



11027159 Cooking pan – full size, 1 5/8" deep [not included with product]



**00577553**Perforated cooking pan – half size, 1 5/8" deep



Wire Rack,

Baking Tray, Perforated Cooking

Perforated Cooking

Pan - Full Size,

Pan – Half Size, Cooking

**00664949**Baking tray – full size,
1 1/8" deep



**00577552**Cooking pan – half size,
1 5/8" deep

Accessories: To purchase Bosch accessories, cleaners & parts please visit www.bosch-home.com/us/store or call 1-800-944-2904 (Mon to Fri 5 am to 6 pm PST, Sat 6 am to 3 pm PST).

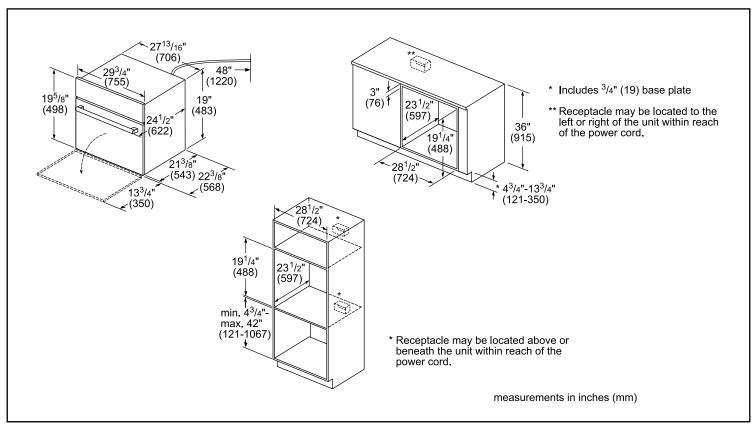
Notes: All height, width and depth dimensions are shown in inches. BSH reserves the absolute and unrestricted right to change product materials and specifications, at any time, without notice. Consult the product's installation instructions for final dimensional data and other details prior to making cutout.

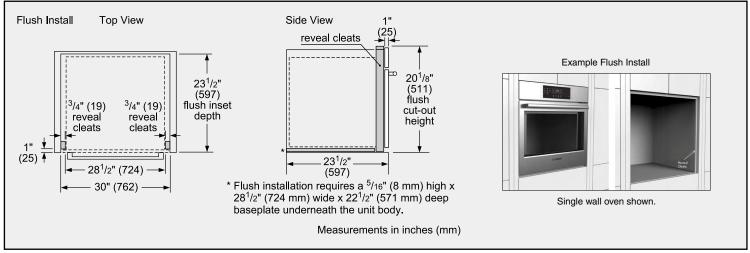
<sup>†</sup> To be fully ADA compliant, these units must be installed according to ADA guidelines. Please check current ADA requirements for guidance on installation.

Benchmark® Series - Stainless Steel HSLP451UC



### **Installation Details**





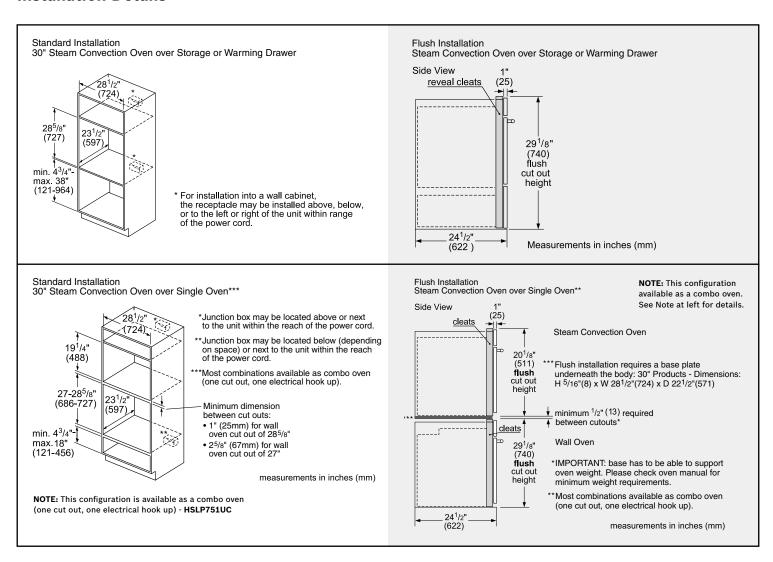
Accessories: To purchase Bosch accessories, cleaners & parts please visit www.bosch-home.com/us/store or call 1-800-944-2904 (Mon to Fri 5 am to 6 pm PST, Sat 6 am to 3 pm PST).

Notes: All height, width and depth dimensions are shown in inches. BSH reserves the absolute and unrestricted right to change product materials and specifications, at any time, without notice. Consult the product's installation instructions for final dimensional data and other details prior to making cutout.

Benchmark® Series - Stainless Steel HSLP451UC



#### **Installation Details**



Accessories: To purchase Bosch accessories, cleaners & parts please visit www.bosch-home.com/us/store or call 1-800-944-2904 (Mon to Fri 5 am to 6 pm PST, Sat 6 am to 3 pm PST).

Notes: All height, width and depth dimensions are shown in inches. BSH reserves the absolute and unrestricted right to change product materials and specifications, at any time, without notice. Consult the product's installation instructions for final dimensional data and other details prior to making cutout.

Benchmark® Series - Stainless Steel HSLP451UC



### **Bosch Side-By-Side Built-In Oven Approved Combination Guide**

Single ovens, microwaves, speed ovens, and drawers approved by BSH Home Appliances Corporation to be installed in combination.

**IMPORTANT**: When installing an oven in combination, a minimum distance between the ovens is required. Refer to the oven installation manual for all other measurements.

Do not install a self-cleaning oven beside another self-cleaning oven.

Appliances that are not listed must be approved under local codes and/or by the local authority having jurisdiction. For the latest updates to the approved combination, refer to the website listed in your appliance's installation instructions.

APPROVED COMBINATIONS					
Conventional Ovens	Built-in Microwaves	Steam Ovens	Speed Ovens	Warming Drawer	
HBLxxx1RUC, HBLxxx4RUC, HBLxxx1LUC, HBLxxx4LUC, HBLxxx1UC, HBLxxx3UC, HBLxxx4UC, HBNxxx1UC	HMB50152UC	HSLP451UC	HMC80152UC, HMC80252UC, HMC80242UC, HMCP0252UC	HWD5051UC	
Coffee maker with trim kit					
BCM8450UC + HE7CMT3050					

Refer to product installation instructions.

#### The suitability of the following combination has been evaluated by CSA.

Conventional Ovens	Steam Ovens	Warming Drawer
HBLxxx1RUC, HBLxxx4RUC, HBLxxx1LUC, HBLxxx4LUC, HBLxxx1UC, HBLxxx3UC, HBLxxx4UC, HBNxxx1UC	HSLP451UC	HWD5051UC

Refer to product installation instructions.

Configuration	Left Oven Type	Middle Oven Type	Right Oven Type
Side-by-side-by-side 1	Conventional oven	Steam/speed/microwave	Conventional oven
Side-by-side 2	Steam, speed, or microwave	Conventional oven**	Steam, speed, or microwave

<sup>\*\*</sup> Bottom hinge door models only. Side hinge door not recommended.

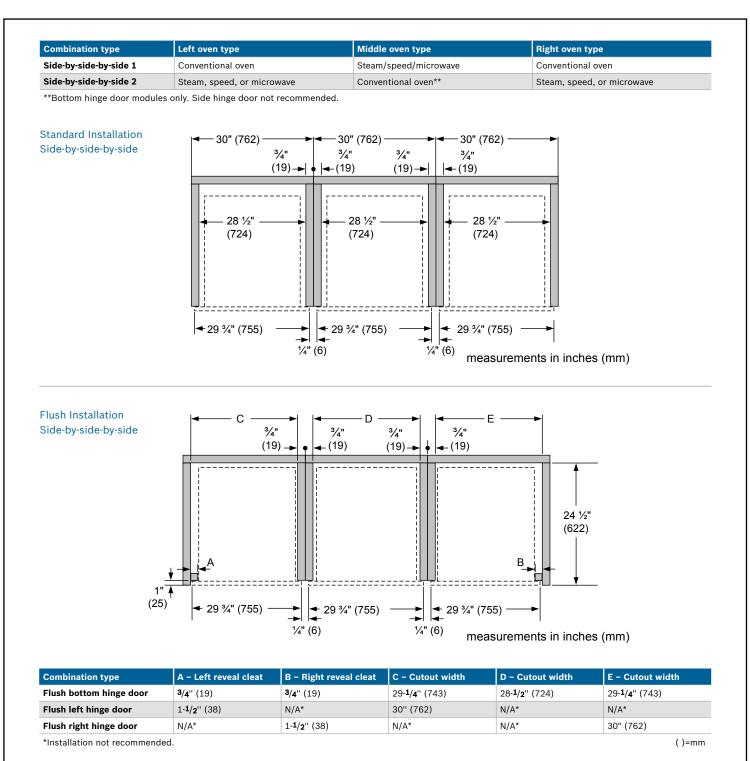
Accessories: To purchase Bosch accessories, cleaners & parts please visit www.bosch-home.com/us/store or call 1-800-944-2904 (Mon to Fri 5 am to 6 pm PST, Sat 6 am to 3 pm PST).

Notes: All height, width and depth dimensions are shown in inches. BSH reserves the absolute and unrestricted right to change product materials and specifications, at any time, without notice. Consult the product's installation instructions for final dimensional data and other details prior to making cutout.

Benchmark® Series - Stainless Steel HSLP451UC



### Side-by-Side Installation



Accessories: To purchase Bosch accessories, cleaners & parts please visit www.bosch-home.com/us/store or call 1-800-944-2904 (Mon to Fri 5 am to 6 pm PST, Sat 6 am to 3 pm PST).

Notes: All height, width and depth dimensions are shown in inches. BSH reserves the absolute and unrestricted right to change product materials and specifications, at any time, without notice. Consult the product's installation instructions for final dimensional data and other details prior to making cutout.