

800 Series Washer with Home Connect<sup>®</sup> – WGB246AXUC



WGB246AXUC Pearl Steel

The 800 Series Laundry pair is recognized as ENERGY STAR® Most Efficient of 2024 and offers matching quality, design and fast wash and dry cycles.

#### **Features & Benefits**

With the Home Connect<sup>®</sup> app, control and monitor your appliance remotely and receive helpful notifications on your smart device, including when a cycle is complete.

AquaStop<sup>®</sup> Plus provides protection against water damage with 24 hour leak detection.

i-DOS technology automatically dispenses the perfect amount of detergent for each load, saving detergent and time.

At 2.4 cu. ft. Bosch washers are compact in size without sacrificing capacity so you can fit a variety of loads.

🗋 Home Connect

General Properties	
Tub material	Stainless Steel
Maximum spin speed	1,600 rpm
Interior light	Yes (LED)
Leak protection systems	AquaStop <sup>®</sup> Plus
Internal water heater	Yes
Stackable	Yes with Stacking Kit Accessory
Silence level – washing	51 dBA
Silence level – spinning	75 dBA
Programs (No.), [Special]	(14) [Sanitize, SuperQuick™ 15/30]
Options (No.), [Special]	(10) [Remote Start, Speed Perfect]
Home Connect® (Wi-Fi enabled)	Yes
Energy consumption	105 kWh/yr
Water consumption	2,430 gal/yr
ENERGY STAR® certified	Most Efficient 202
Capacity	
Capacity	2.4 cu. ft.
Design Elements	
Door ring	Chrome
Control type	Premium LED touch
Dial	Illuminated jog dia
Bosch logo on door glass	Yes
Technical Details	
Watts	2000 W
Circuit breaker	15 A*
Volts	208/220-240 V
Current	10.5 A
Frequency	60 Hz
Power Cord (included) [Type]	(Yes) [240V; NEMA 6-15 3-prong]

Technical Details Continu	ed	
Power cord length	63" (Full Length)	
Drain hose length	57" (Full Length)	
Inlet hose length	59" (Full Length)	
Door hinge	Left Side (Not Reversible)	
Dimensions & Weight		
Overall appliance dimensions (HxWxD)	33 1/4" x 23 1/2" x 25 1/2"	
Net weight	182 lbs	
Minimum stack height	67 3/4"	
<ul> <li><sup>†</sup>ADA compliance</li> <li>Meets ADA height and access requirements when installed on pedestal.</li> <li>Meets ADA operable parts requirements for controls and detergent dispenser.</li> </ul>		
Accessories		
Short Stainless Steel Hose (If needed for plumbing box clearance with AQS hose)	P/N 645787	
Dryer Stacking Kits		
WTZ2750XUCWTZ2751XUCKit w/ ShelfKit w/out Shelf		
Necessary only when stacking a matching Bosch dryer on top of washer. Shown here for reference only.		
Power Adapters		
<b>WTZPA20UC</b> 4-Prong	WTZPA30US 3-Prong	
Matching Bosch Dryers are supplied with WTZPA20UC adapter to fit a standard 4-Prong, 30A, Dryer receptacle (NEMA 14-30R) to power both Bosch Washers and Dryers. Note: – 3-Prong Adapter may be ordered directly from Bosch (not supplied with Washer or Dryer). – Use of two individual NEMA 6-15R or 6-20R receptacles/circuits may be used as alternative means to power Washer and Dryer.		
	WMZPW2XW /asher Pedestal	



\*Stated circuit breaker size is if the appliance is plugged into an individual 240/208V, 15A minimum branch circuit.

ost Efficient

2024

<sup>†</sup>To be fully ADA compliant, these units must be installed according to ADA guidelines. Please check current ADA requirements for guidance on installation.

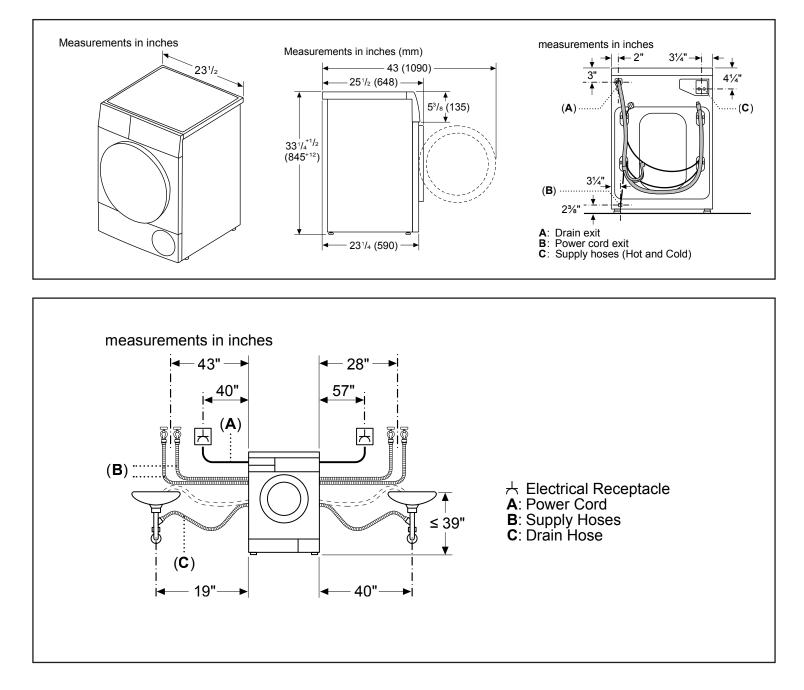
Accessories: To purchase Bosch accessories, cleaners & parts please visit www.bosch-home.com/us/store or call 1-800-944-2904 (Mon to Fri 5 am to 6 pm PST, Sat 6 am to 3 pm PST). Notes: All height, width and depth dimensions are shown in inches. BSH reserves the absolute and unrestricted right to change product materials and specifications, at any time, without notice. Consult the product's installation instructions for final dimensional data and other details prior to making cutout. Warranties: Please see Use & Care manual or Bosch website for statement of limited warranty.

For more information on our entire line of products, go to www.bosch-home.com/us or call 1-800-944-2904



800 Series Washer with Home Connect<sup>®</sup> – WGB246AXUC

### **Installation Details**



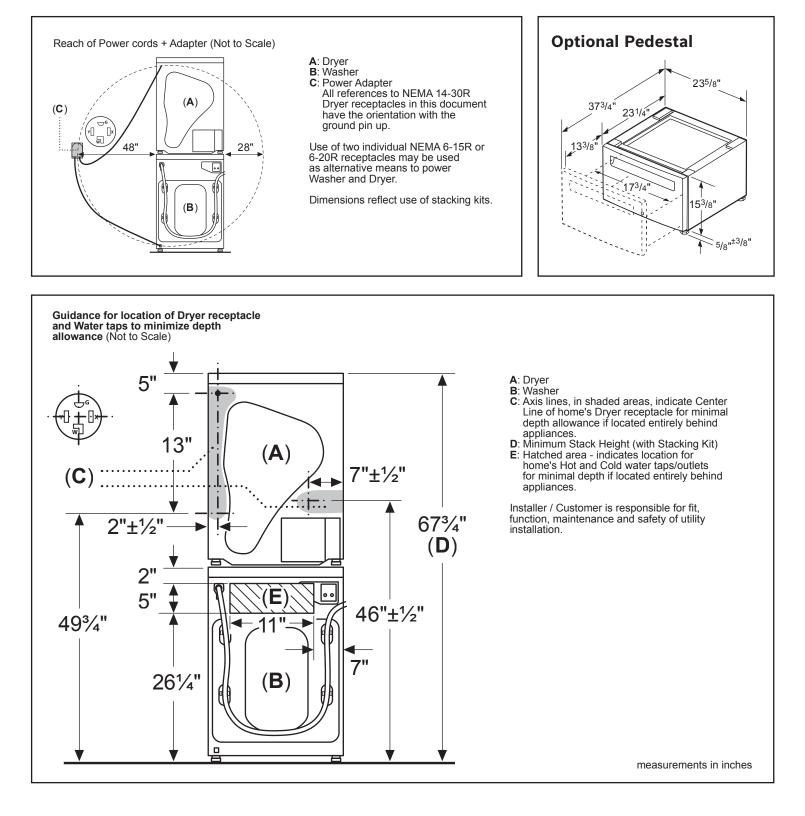
Accessories: To purchase Bosch accessories, cleaners & parts please visit www.bosch-home.com/us/store or call 1-800-944-2904 (Mon to Fri 5 am to 6 pm PST, Sat 6 am to 3 pm PST). Notes: All height, width and depth dimensions are shown in inches. BSH reserves the absolute and unrestricted right to change product materials and specifications, at any time, without notice. Consult the product's installation instructions for final dimensional data and other details prior to making cutout. Warranties: Please see Use & Care manual or Bosch website for statement of limited warranty.

For more information on our entire line of products, go to www.bosch-home.com/us or call 1-800-944-2904





#### **Installation Details**



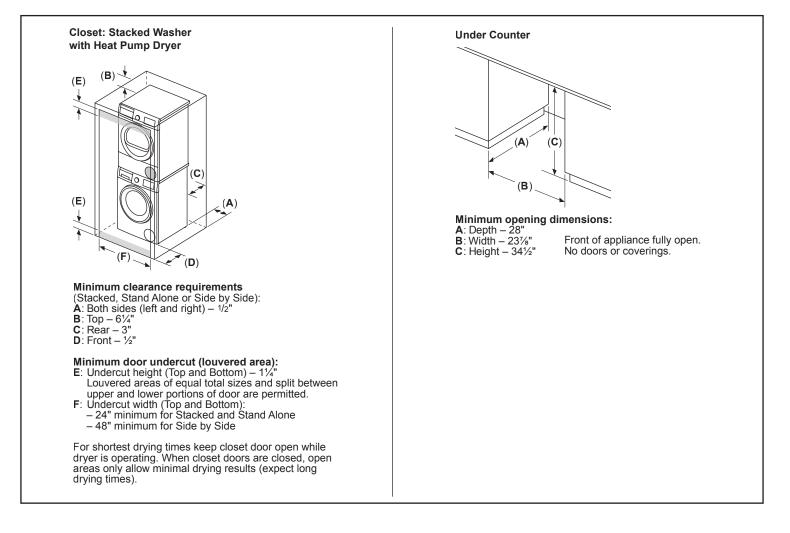
Accessories: To purchase Bosch accessories, cleaners & parts please visit www.bosch-home.com/us/store or call 1-800-944-2904 (Mon to Fri 5 am to 6 pm PST, Sat 6 am to 3 pm PST). Notes: All height, width and depth dimensions are shown in inches. BSH reserves the absolute and unrestricted right to change product materials and specifications, at any time, without notice. Consult the product's installation instructions for final dimensional data and other details prior to making cutout. Warranties: Please see Use & Care manual or Bosch website for statement of limited warranty.

For more information on our entire line of products, go to www.bosch-home.com/us or call 1-800-944-2904



800 Series Washer with Home Connect® - WGB246AXUC

#### **Installation Details**



Accessories: To purchase Bosch accessories, cleaners & parts please visit www.bosch-home.com/us/store or call 1-800-944-2904 (Mon to Fri 5 am to 6 pm PST, Sat 6 am to 3 pm PST). Notes: All height, width and depth dimensions are shown in inches. BSH reserves the absolute and unrestricted right to change product materials and specifications, at any time, without notice. Consult the product's installation instructions for final dimensional data and other details prior to making cutout. Warranties: Please see Use & Care manual or Bosch website for statement of limited warranty.

For more information on our entire line of products, go to www.bosch-home.com/us or call 1-800-944-2904