### 24" Panel Ready Dishwasher

100 Series Plus - Panel Ready SHV4AEB3N





SHV4AEB3N Panel Ready

Bosch dishwashers are so quiet, you may forget they're on. InfoLight® projects a red light onto the floor to let you know it's on.

#### **Features & Benefits**

48 dBA: Quietest dishwasher brand in North America.\*

RackMatic® offers 3 height levels, for 9 possible rack positions. Lower to fit tall glasses above. Raise to fit tall pots below.

24/7 Overflow Protection System® helps prevent water leaks, even when your dishwasher is off.

Includes Power Cord for easier installation.

Home Connect® lets you monitor and control your appliance remotely, via the Home Connect® app.

<b>General Properties</b>	
Number of wash cycles	5 + 3 additional in Home Connect®
Number of options	3 + 4 additional in Home Connect®
dBA	48
Wash system	PrecisionWash®
Drying system	PureDry®
Third rack	No
Rack adjustability	RackMatic®
Tub material	Stainless steel/ polypropylene
Control type	Touch
Concealed heating element	Yes
Leak protection system	24/7 Overflow Protection
NSF®-certified** sanitize option	Yes
Water softener	No
Five-level wash	Yes
ChildLock	No
Home Connect <sup>®</sup>	Yes
Special features	InfoLight <sup>®</sup>
Efficiency	
Water usage per cycle	3.2
ENERGY STAR® certified	Yes
Total annual energy consumption	240 kWh
Capacity	
Number of place settings	14

Technical Details	
Watts	1440 W
Current	12 Amps
Volts	120 V
Frequency	60 Hz
Power cord full length	67"
Power cord install length from edge of unit when facing the door (in) <sup>3</sup>	Left – 45" Right – 50"
Minimum water pressure	14 lb/sin
Length outlet hose	90 1/2"
Dimensions & Weight	
Overall appliance dimensions (HxWxD)	33 7/8" x 23 9/16" x 21 5/8"
Required cutout size (HxWxD)	33 7/8" x 24" x 24'
Adjustable feet	Yes
Net weight	62 lbs
Accessories-Optional	
Supply Hose Kit with Elbow	SMZSH1ABUC
Junction Box	SMZPCJB1UC
Drain Hose Extension Kit	SGZ1010UC
Stainless Steel Straight Bosch Bar Handle	SMZ1008UC
Dishwasher Accessory Kit	SMZ5000
Flexible Silverware Basket	SMZ4000UC
Edge Protector + Power Cord Clip Install Kit	SMZEPCC1UC



Home Connect





Based on an average of sound ratings of 24" Full Size Stainless Steel Tub dishwashers contained in major brands US & Canadian websites. Major brands defined as TraQline Top 5 Market Share (US & Canada) December 2021.

Accessories: To purchase Bosch accessories, cleaners & parts please visit www.bosch-home.com/us/store or call 1-800-944-2904 (Mon to Fri 5 am to 6 pm PST). Sat 6 am to 3 pm PST). Notes: All height, width and depth dimensions are shown in inches. BSH reserves the absolute and unrestricted right to change product materials and specifications, at any time, without notice. Consult the product's installation instructions for final dimensional data and other details prior to making cutout.

Warranties: Please see Use & Care manual or Bosch website for statement of limited warranty.

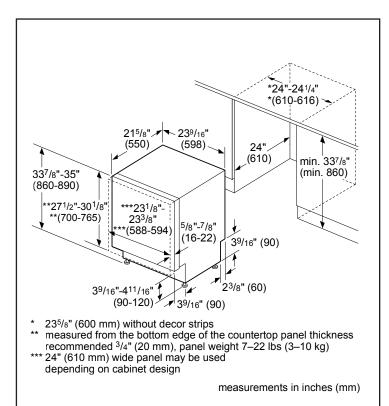
<sup>&</sup>quot;Certification to NSF/ANSI Standard 184 for residential dishwashers.

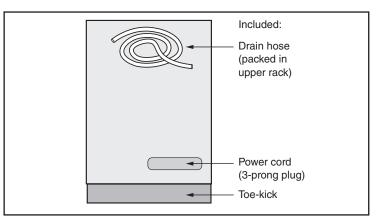
# 24" Panel Ready Dishwasher

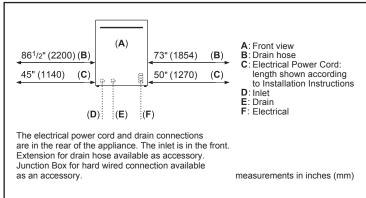
100 Series Plus - Panel Ready SHV4AEB3N

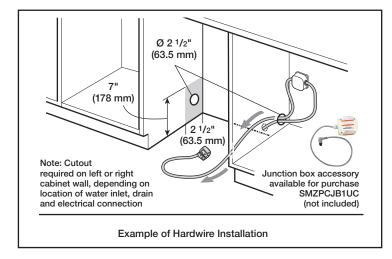


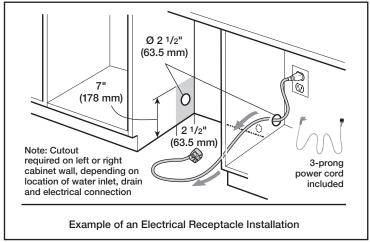
#### **Installation Details**











Accessories: To purchase Bosch accessories, cleaners & parts please visit www.bosch-home.com/us/store or call 1-800-944-2904 (Mon to Fri 5 am to 6 pm PST, Sat 6 am to 3 pm PST).

Notes: All height, width and depth dimensions are shown in inches. BSH reserves the absolute and unrestricted right to change product materials and specifications, at any time, without notice. Consult the product's installation instructions for final dimensional data and other details prior to making cutout.

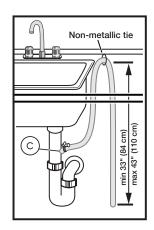
Warranties: Please see Use & Care manual or Bosch website for statement of limited warranty.

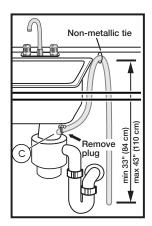
## 24" Panel Ready Dishwasher

100 Series Plus - Panel Ready SHV4AEB3N



### **Installation Details**





Note: Plumbing installations will vary - refer to local codes. Drain hose included is  $90\,^{1}/^{2}$ " (230 cm) and can be extended to a maximum of  $168\,^{1}/^{2}$ " (428 cm).

Always use the approved drain hose extension kit (SGZ1010UC).

Ensure a portion of the drain hose is raised between min. 33" (84 cm) and max. 43" (110 cm) above the cabinet floor.