30" Induction Cooktop

Benchmark® Series - Black NITP060UC





NITP060UC Black

Also available in:

Black with NITP060SUC Stainless Steel Frame

FlexInduction[®] cooktop allows you to place your cookware wherever you want on the flexible cooking zone.

FlexInduction[®] – provides more flexibility by combining two cooking zones into one larger zone

11" cooking zone for larger pots and pans

PowerMove[™] – divides FlexInduction[®] into 3 preset power level zones. Simply move the cookware to change the power level

Home Connect[™] – the easy way to connect your smart device with your Bosch cooktop

Element Performance	
Power of Full Zone Left heating element	3,300 W
Power of Full Zone Left heating element (in boost)	3,600 W
Power of Front Left heating element	2,200 W
Power of Front Left heating element (in boost)	3,600 W
Power of Back Left heating element	2,200 W
Power of Back Left heating element (in boost)	3,600 W
Power of Back Right heating element	2,600 W
Power of Back Right heating element (in boost)	3,600 W
Power of Front Right heating element	1,400 W
Power of Front Right heating element (in boost)	2,200 W
Burners with booster	All*
Element Size	
Dimension of Front Left heating element	8" x 9"
Dimension of Back Left heating element	8" x 9"
Dimension of Back Right heating element	11"
Dimension of Front Right heating element	6"

General Properties		
Home Connect [™] (Wi-Fi Enabled)	Yes	
Controls	PreciseSelect [®] Touch	
Technical Details		
Watts	7,200 W	
Circuit breaker	30 A	
Volts	208-240 V	
Frequency	60 Hz	
Plug type	No plug	
Power cord length	37"	
Energy source	Electric	
Dimensions & Weight		
Overall appliance dimensions (HxWxD)	4 1/8" x 31" x 21 1/4"	
Required cutout size (HxWxD)	4 1/8" x 28 7/8" x 20"	
Minimum distance from counter front	2 1/4"	
Minimum distance from rear wall	2"	
Net weight	43 lbs	



*For 30" model Boost function may be used simultaneously in 2 zones only. See User Manual.

Accessories: To purchase Bosch accessories, cleaners & parts please visit www.bosch-home.com/us/store or call 1-800-944-2904 (Mon to Fri 5 am to 6 pm PST, Sat 6 am to 3 pm PST). Notes: All height, width and depth dimensions are shown in inches. BSH reserves the absolute and unrestricted right to change product materials and specifications, at any time, without notice. Consult the product's installation instructions for final dimensional data and other details prior to making cutout. Warranties: Please see Use & Care manual or Bosch website for statement of limited warranty.

For more information on our entire line of products, go to www.bosch-home.com/us or call 1-800-944-2904

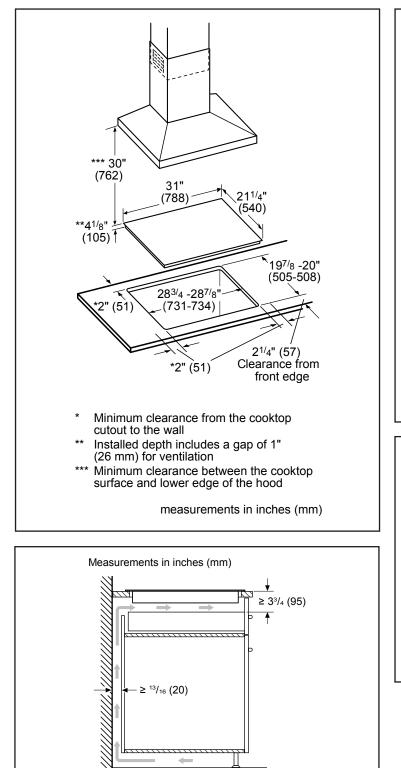
© BSH Home Appliances Corporation. All rights reserved. Bosch is a registered trademark of Robert Bosch GmbH.

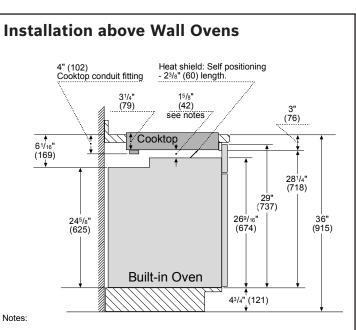
30" Induction Cooktop

Benchmark® Series - Black NITP060UC



Installation Details

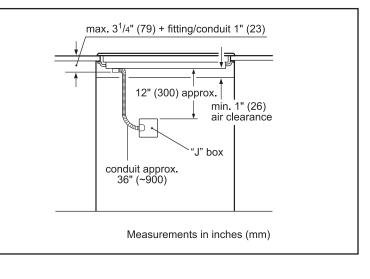




Dimensions based on standard countertop height (36" with $4^{3}/4$ " toe kick including base plate).

The built-in oven can be installed below the induction cooktop as long as there is a minimum 1" (26) clearance between the bottom of the cooktop and the top of the oven.

measurements in inches (mm)



Accessories: To purchase Bosch accessories, cleaners & parts please visit www.bosch-home.com/us/store or call 1-800-944-2904 (Mon to Fri 5 am to 6 pm PST, Sat 6 am to 3 pm PST). Notes: All height, width and depth dimensions are shown in inches. BSH reserves the absolute and unrestricted right to change product materials and specifications, at any time, without notice. Consult the product's installation instructions for final dimensional data and other details prior to making cutout. Warranties: Please see Use & Care manual or Bosch website for statement of limited warranty.

For more information on our entire line of products, go to www.bosch-home.com/us or call 1-800-944-2904

© BSH Home Appliances Corporation. All rights reserved. Bosch is a registered trademark of Robert Bosch GmbH.