## 24" Custom Panel ADA-compliant Dishwasher



800 Series - Custom Panel SGV78B53UC



SGV78B53UC Custom Panel

This lower height dishwasher is ADA Compliant for ease of use.

#### **Features & Benefits**

42 dBA: dishwasher runs quietly so your kitchen conversations aren't interrupted.

Patented CrystalDry™ technology transforms moisture into heat to get dishes, including plastics, 60% drier.\*

Get hands-free voice operation with Amazon Alexa or Hey Google, smart reordering of detergent tabs via the Amazon Alexa app, plus so much more —all with the Home Connect™ app on your smartphone.

3rd rack provides the perfect space for silverware and large utensils while its V shape leaves room below for taller items.

AquaStop Plus® detects leaks with a dual sensor system, and then contains them for premium protection.

| General Properties                    |  |
|---------------------------------------|--|
| Number of wash cycles                 | 6  |
| Number of options                     | 5  |
| Special Program                       | Machine Care                                   |
| dBA                                   | 42   |
| Drying system                         | CrystalDry™                                    |
| Third rack                            | Standard                                       |
| Rack adjustability                    | RackMatic®                                     |
| Tub material                          | Stainless steel                                |
| Control type                          | Buttons  |
| Concealed water heating element       | Yes  |
| Leak protection system                | 24/7 AquaStop®<br>Plus                         |
| Water softener                        | Yes  |
| Five-level wash                       | Yes  |
| ChildLock                             | No   |
| Home Connect™<br>(Wi-Fi enabled)      | Yes  |
| Special features                      | InfoLight®,<br>CrystalDry™,<br>Favorite button |
| Efficiency                            |  |
| Water usage per cycle                 | 3.5  |
| ENERGY STAR® certified                | No   |
| Total annual energy consumption (kWh) | 269  |
| Total annual water consumption (g)    | 551  |
| Capacity                              |  |
| Number of place settings              | 15   |

| Technical Details   |                                     |
|---|-------------------------------------|
| Watts (W)   | 1440 W                              |
| Current (A)   | 12 Amps                             |
| Volts (V)   | 120 V                               |
| Frequency (Hz)  | 60 Hz                               |
| Power cord full length  | 67"                                 |
| Power cord install length<br>from edge of unit when<br>facing the door (in) | Left – 47 1/4"<br>Right – 47 1/4"   |
| Minimum water pressure (lb/sin)   | 7                                   |
| Length inlet hose (in)  | 65"                                 |
| Length outlet hose (in)   | 74 3/4"                             |
| Dimensions & Weight   |                                     |
| Overall appliance dimensions (HxWxD)(in)                                    | 32 1/16" x<br>23 9/16" x<br>21 5/8" |
| Required cutout size<br>(HxWxD) (in)  | 32 1/8" x 24" x 24"                 |
| Adjustable feet   | Yes                                 |
| Net weight (lbs)  | 84 lbs                              |
| Accessories-Optional  |                                     |
| Junction Box  | SMZPCJB1UC                          |
| Dishwasher Softener<br>Salt (4.4 lbs)                                       | SGZ9091UC                           |
| Dishwasher Drain Hose<br>Extension 76 3/4"                                  | SGZ1010UC                           |
| Accessory Kit   | SMZ5000                             |
| Anti-tarnish Silverware<br>Cassette   | SMZ5002                             |
| Edge Protector + Power<br>Cord Clip Install Kit                             | SMZEPCC1UC                          |











Accessories: To purchase Bosch accessories, cleaners & parts please visit www.bosch-home.com/us/store or call 1-800-944-2904 (Mon to Fri 5 am to 6 pm PST, Sat 6 am to 3 pm PST).

Notes: All height, width and depth dimensions are shown in inches. BSH reserves the absolute and unrestricted right to change product materials and specifications, at any time, without notice. Consult the product's installation instructions for final dimensional data and other details prior to making cutout.

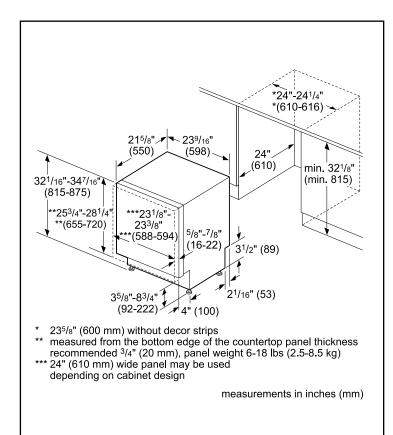
Warranties: Please see Use & Care manual or Bosch website for statement of limited warranty.

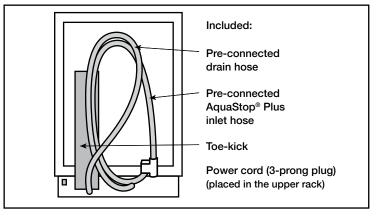
## 24" Custom Panel ADA-compliant Dishwasher

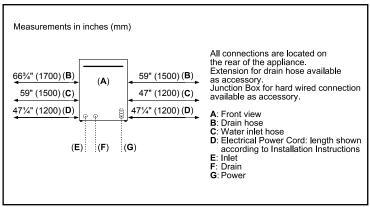


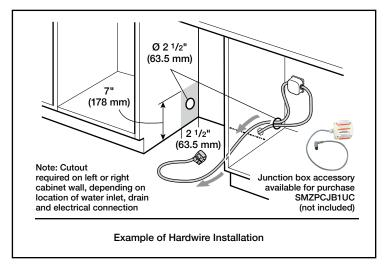
800 Series - Custom Panel SGV78B53UC

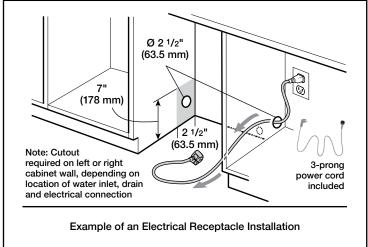
### **Installation Details**











Accessories: To purchase Bosch accessories, cleaners & parts please visit www.bosch-home.com/us/store or call 1-800-944-2904 (Mon to Fri 5 am to 6 pm PST, Sat 6 am to 3 pm PST).

Notes: All height, width and depth dimensions are shown in inches. BSH reserves the absolute and unrestricted right to change product materials and specifications, at any time, without notice. Consult the product's installation instructions for final dimensional data and other details prior to making cutout.

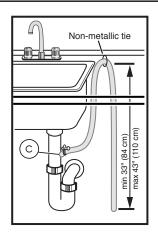
Warranties: Please see Use & Care manual or Bosch website for statement of limited warranty.

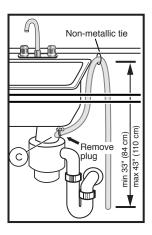
# 24" Custom Panel ADA-compliant Dishwasher



800 Series - Custom Panel SGV78B53UC

### **Installation Details**





Note: Plumbing installations will vary - refer to local codes. Drain hose included is 79" (201 cm) and can be extended to a maximum of 155 3/4" (396 cm).

Always use the approved drain hose extension kit (SGZ1010UC).

Ensure a portion of the drain hose is raised between min. 33" (84 cm) and max. 43" (110 cm) above the cabinet floor.